PRODUCT MONOGRAPH

INCLUDING PATIENT MEDICATION INFORMATION

^{Pr}Norditropin[®] FlexPro[™]

Somatropin injection Pre-filled disposable pen 5 mg / 1.5 mL, 10 mg / 1.5 mL and 15 mg / 1.5 mL Solution for subcutaneous administration

^{Pr}Norditropin[®] NordiFlex[®]

Somatropin injection Pre-filled disposable pen 5 mg / 1.5 mL, 10 mg / 1.5 mL and 15 mg / 1.5 mL Solution for subcutaneous administration

Growth Hormone

Novo Nordisk Canada Inc. 101-2476 Argentia Road Mississauga, Ontario L5N 6M1 Canada

Date of Initial Authorization: October 01, 2009

Date of Revision: March 13, 2024

Submission Control No: 279948

RECENT MAJOR LABEL CHANGES

4 DOSAGE AND ADMINISTRATION, 4.3 Administration	[07/2022]
7 WARNINGS AND PRECAUTIONS	[01/2024]

TABLE OF CONTENTS

RECEN	NT MAJOR LABEL CHANGES	2
TABLE	OF CONTENTS	2
PART	I: HEALTH PROFESSIONAL INFORMATION	4
1	INDICATIONS	4
2	CONTRAINDICATIONS	4
	SERIOUS WARNINGS AND PRECAUTIONS BOX	
	DOSAGE AND ADMINISTRATION4.1Dosing Considerations4.2Recommended Dose and Dosage Adjustment4.4Administration4.5Missed Dose	5 6 6
5	OVERDOSAGE	6
6	DOSAGE FORMS, STRENGTHS, COMPOSITION AND PACKAGING	7
	WARNINGS AND PRECAUTIONS7.1Special Populations7.1.1Pregnant Women7.1.2Breast-feeding7.1.3Pediatrics7.1.4Geriatrics	16 16 16 17
	 ADVERSE REACTIONS 8.1 Adverse Reaction Overview. 8.2 Clinical Trial Adverse Reactions. 8.2.1 Clinical Trial Adverse Reactions - Pediatrics	17 17 18 19 21 26 28
	DRUG INTERACTIONS9.2Drug Interactions Overview9.4Drug-Drug Interactions9.5Drug-Food Interactions9.6Drug-Herb Interactions	29 30 30

	9.7	Drug-Laboratory Test Interactions	30
10	ACTIC 10.1 10.2 10.3	ON AND CLINICAL PHARMACOLOGY Mechanism of Action Pharmacodynamics Pharmacokinetics	31 31
11	STOR	AGE, STABILITY AND DISPOSAL	34
12	SPEC	IAL HANDLING INSTRUCTIONS	35
PART	II: SCIE	ENTIFIC INFORMATION	36
13	PHAR	MACEUTICAL INFORMATION	36
14	CLINI	CAL TRIALS	37
	14.1	Clinical Trials by Indication	
		Clinical Trials in Pediatric Growth Hormone Deficiency (GHD)	
		Clinical Trials in Children Short for Gestational Age (SGA)	
		Clinical Trials in Children with Turner Syndrome (TS)	
		Clinical Trials in Children with Noonan Syndrome (NS)	44
16	NON-0	CLINICAL TOXICOLOGY	45
PATIE	NT ME	DICATION INFORMATION	53

PART I: HEALTH PROFESSIONAL INFORMATION

1 INDICATIONS

Norditropin® (somatropin injection) is indicated in pediatric patients for:

- The long-term treatment of children with growth failure due to an inadequate secretion of endogenous growth hormone (Growth Hormone Deficiency). Children below the age of 3 have not been studied in the pivotal clinical studies.
- The treatment of growth disturbance (current height Standard Deviation Score (SDS) < -2) in short children born small for gestational age (SGA) with a birth weight and/or length below 2 standard deviations (SD), who failed to show catch-up growth (Height Velocity SDS < 0 during the last year) by 2 years of age or later.
- The treatment of children with short stature associated with Turner syndrome. Children below the age of 2 were not studied in the primary clinical study.
- The treatment of children with short stature associated with Noonan syndrome. Children below the age of 3 were not studied in the primary clinical study.

1.1 Pediatrics

Pediatrics (<18 years of age): Based on the data submitted and reviewed by Health Canada, the safety and efficacy of Norditropin[®] in pediatric patients has been established for the above indications.

1.2 Geriatrics

Geriatrics (≥ 65 years of age): No data are available to Health Canada; therefore, Health Canada has not authorized an indication for geriatric use.

2 CONTRAINDICATIONS

- Norditropin[®] is contraindicated in patients who are hypersensitive to this drug or to any
 ingredient in the formulation, including any non-medicinal ingredient, or component of the
 container. For a complete listing, see <u>6 DOSAGE FORMS, STRENGTHS, COMPOSITION
 AND PACKAGING</u>.
- Growth hormone should not be initiated in patients with acute critical illness due to complications following cardiac or abdominal surgery, multiple accident traumas or to patients having acute respiratory failure. Clinical studies demonstrated that high doses of growth hormone were associated with a significantly increased morbidity and mortality in those patients [see <u>7 WARNINGS AND PRECAUTIONS</u>].
- Somatropin is contraindicated in patients with Prader-Willi syndrome who are severely
 obese, have a history of upper airway obstruction or sleep apnea, or have severe respiratory
 impairment. There have been reports of sudden death when somatropin was used in such
 patients. Norditropin[®] is not indicated for the treatment of pediatric patients who have growth
 failure due to genetically confirmed Prader-Willi syndrome [see <u>3 SERIOUS WARNINGS
 AND PRECAUTIONS BOX</u>].
- Growth hormone should not be used or should be discontinued when there is any evidence of neoplastic activity. Anti-tumour therapy should be completed before growth hormone

therapy is initiated. Discontinue growth hormone if there is any evidence of recurrent tumour growth [see <u>7 WARNINGS AND PRECAUTIONS</u>, Carcinogenesis and Mutagenesis].

- Intracranial tumour must be inactive and anti-malignancy treatment must be completed with evidence of remission prior to the institution of growth hormone therapy. Patients should be examined frequently for progression or recurrence of the underlying process [see <u>7</u> <u>WARNINGS AND PRECAUTIONS</u>, Carcinogenesis and Mutagenesis].
- Growth hormone should not be used for growth promotion in pediatric patients with closed epiphyses. Growth hormone has no effect on cartilaginous growth areas of the long bone. Treatment of pediatric growth disorders with growth hormone should be discontinued when the patient has reached satisfactory adult height, or the epiphyses are closed [see <u>4.1</u> <u>Dosing Considerations</u>].
- Growth hormone should not be administered in patients with proliferative or preproliferative diabetic retinopathy.
- Treatment with Norditropin[®] should be discontinued at the time of renal transplantation.

3 SERIOUS WARNINGS AND PRECAUTIONS BOX

Serious Warnings and Precautions

- Treatment with somatropin should be directed by specialists experienced in the diagnosis and management of growth disorders.
- Any transfer of growth hormone products should be made cautiously and only under medical supervision.
- There have been reports of fatalities associated with the use of growth hormone in pediatric patients with Prader-Willi syndrome who have one or more of the following risk factors: severe obesity, history of respiratory impairment or sleep apnea or unidentified [i.e., previously undiagnosed/ mildly symptomatic] respiratory infections [See <u>2</u> <u>CONTRAINDICATIONS</u>; <u>7 WARNINGS AND PRECAUTIONS</u>, Congenital Disorders].

4 DOSAGE AND ADMINISTRATION

4.1 Dosing Considerations

- Therapy with Norditropin[®] (somatropin injection) should be supervised by a physician who is experienced in the diagnosis and management of pediatric patients with short stature associated with GHD, SGA, Turner syndrome, or Noonan syndrome.
- The patient's medical history for hypersensitivity reactions should be carefully evaluated prior to performing the injection [see <u>7 WARNINGS AND PRECAUTIONS</u>, Allergic Reactions].
- The Norditropin[®] dosage and administration schedule should be individualized based on the body weight and growth response of each patient.
- Generally, daily subcutaneous administration in the evening is recommended.
- Response to somatropin therapy in pediatric patients tends to decrease with time. However, in pediatric patients, the <u>failure</u> to increase growth rate, particularly during the first year of therapy, indicates the need for close assessment of compliance and evaluation for other causes of growth failure, such as hypothyroidism, under nutrition, advanced bone age and antibodies to recombinant human GH (rhGH).

- Treatment with Norditropin[®] for short stature should be discontinued when the epiphyses are closed.
- Because oral estrogens may reduce the serum IGF-I response to somatropin treatment, girls and women receiving oral estrogen replacement may require greater somatropin dosages.

4.2 Recommended Dose and Dosage Adjustment

Pediatric Growth Hormone Deficiency (GHD):

A dosage up to 0.043 mg/kg/day is recommended.

<u>Pediatric Patients Born Small for Gestational Age (SGA):</u> A dosage of up to 0.067 mg/kg/day is recommended.

Recent literature has recommended initial treatment with larger doses of somatropin (e.g., 0.067 mg/kg/day), especially in very short children (i.e. HSDS < -3), and/or older/early pubertal children, and that a reduction in dosage (e.g., gradually towards 0.033 mg/kg/day) should be considered if substantial catch-up growth is observed during the first few years of therapy. On the other hand, in younger SGA children (e.g. approximately < 4 years), who respond the best in general, with less severe short stature (i.e. baseline HSDS values between -2 and -3), consideration should be given to initiating treatment at a lower dose (e.g. 0.033 mg/kg/day), and titrating the dose as needed over time. In all children, clinicians should carefully monitor the growth response, and adjust the rhGH dose as necessary.

<u>Pediatric Patients with Short Stature Associated with Turner Syndrome:</u> A dosage of 0.045 - 0.067 mg/kg/day is recommended.

<u>Pediatric Patients with Short Stature Associated with Noonan Syndrome:</u> A dosage of 0.033 mg/kg/day to 0.066 mg/kg/day is recommended.

4.4 Administration

For subcutaneous injection. Injection site should be rotated each time Norditropin[®] is administered in order to prevent lipoatrophy.

Norditropin[®] FlexPro[™] and Norditropin NordiFlex[®] are pre-filled pens designed to be used with NovoFine[®] or NovoFine[®] Plus needles (8 mm 30 G or smaller). The product is for multiple uses in one patient only. Detailed injection instructions for Norditropin[®] FlexPro[™] and Norditropin NordiFlex[®] are included in the <u>PATIENT MEDICATION INFORMATION</u> section of the Product Monograph, and in the Norditropin[®] FlexPro[™] and Norditropin NordiFlex[®] package inserts respectively. Patients should be advised to read these instructions very carefully.

4.5 Missed Dose

For patients who miss a dose, it is not recommended to double the next dose. Administer the regular dose at the next scheduled dosage time.

5 OVERDOSAGE

The maximum generally recommended dosage should not be exceeded due to the potential risk of side effects.

Short-term overdosage could lead initially to hypoglycemia and subsequently to hyperglycemia. Furthermore, overdose with somatropin is likely to cause fluid retention.

Long-term overdosage could result in signs and symptoms of gigantism and/or acromegaly consistent with the known effects of excess growth hormone.

For management of a suspected drug overdose, contact your regional poison control centre.

6 DOSAGE FORMS, STRENGTHS, COMPOSITION AND PACKAGING

Dosage Forms, Strengths, Composition and Packaging

Route of Administration	Dosage Form / Strength	Non-medicinal Ingredients
Subcutaneous	Solution in a pre-filled pen: 5 mg/1.5 mL, 10 mg/1.5 mL and 15 mg/1.5 mL	Histidine, HCI/NaOH, Mannitol, Phenol, Poloxamer 188, Water for Injection

Norditropin[®] FlexPro[™] and Norditropin NordiFlex[®] are pre-filled pens designed to be used with NovoFine[®] or NovoFine[®] Plus needles (8 mm 30 G or smaller).

Detailed injection instructions for Norditropin[®] FlexPro[™] and Norditropin NordiFlex[®] are included in the <u>PATIENT MEDICATION INFORMATION</u> section of the Product Monograph, and in the Norditropin[®] FlexPro[™] and Norditropin NordiFlex[®] package inserts. Patients should be advised to read these instructions very carefully.

Packaging

Norditropin[®] FlexPro[™] 5 mg / 1.5 mL, 10 mg / 1.5 mL and 15 mg / 1.5 mL pre-filled pens are individually packaged in a carton.

Norditropin NordiFlex[®] 5 mg / 1.5 mL, 10 mg / 1.5 mL and 15 mg / 1.5 mL pre-filled pens are individually packaged in a carton.

DESCRIPTION

Norditropin[®] contains somatropin, a polypeptide hormone of recombinant DNA origin. The hormone is synthesized by a special strain of *E. coli* bacteria that has been modified by the addition of a plasmid which carries the gene for human growth hormone. Recombinant human growth hormone (hGH) contains the identical sequence of 191 amino acids constituting the naturally occurring pituitary human growth hormone.

7 WARNINGS AND PRECAUTIONS

Please see the <u>3 SERIOUS WARNINGS AND PRECAUTIONS BOX</u>.

General

- The maximum recommended daily dose should not be exceeded [see <u>4 DOSAGE AND</u> <u>ADMINISTRATION</u>].
- It is recommended that Insulin-like Growth Factor-I (IGF-I) concentrations be monitored regularly and maintained within the normal range for age and sex [see <u>7 WARNINGS AND</u> <u>PRECAUTIONS</u>, Monitoring and Laboratory Tests].

- A significant increase in mortality was reported among growth hormone treated patients with acute critical illnesses in intensive care units due to complications following open heart surgery or abdominal surgery, multiple accidental trauma or acute respiratory failure compared with those receiving placebo [see <u>2 CONTRAINDICATIONS</u> and <u>8 ADVERSE</u> <u>REACTIONS</u>].
- As Norditropin[®] is injected subcutaneously, the injection site should be rotated to minimize the risk of lipoatrophy occurring.
- To avoid transmission of disease, Norditropin[®] FlexPro[™] and Norditropin NordiFlex[®] prefilled pens should not be used by more than one person.
- For instructions on proper use of Norditropin[®] refer to the <u>PATIENT MEDICATION</u> <u>INFORMATION</u> section of the Product Monograph.

Growth hormone has not been shown to increase the incidence of scoliosis. Progression of scoliosis can occur in pediatric patients who experience rapid growth. Because growth hormone increases growth rate, patients with a history of scoliosis who are treated with growth hormone should be monitored for progression of scoliosis.

Concomitant glucocorticoid therapy may inhibit the response to growth hormone and should not exceed 10-15 mg hydrocortisone equivalent/m² body surface area during growth hormone therapy.

Patients being treated with growth hormone should be informed of the potential benefits and risks associated with treatment. Patients should be instructed to contact their physician should they experience any side effects or discomfort during treatment with growth hormone (see the PATIENT MEDICATION INFORMATION section of the Product Monograph).

Acute Critical Illness

Increased mortality in patients with acute critical illness due to complications following open heart surgery, abdominal surgery or multiple accidental trauma, or those with acute respiratory failure has been reported after treatment with pharmacologic doses of somatropin (5.3 - 8 mg/day). Two placebo-controlled clinical trials in non-growth hormone deficient adult patients (n=522) with these conditions in intensive care units revealed a significant increase in mortality (41.9% vs. 19.3%) among somatropin-treated patients compared to those receiving placebo [see <u>2 CONTRAINDICATIONS</u>].

The safety of continuing somatropin treatment in patients receiving replacement doses who concurrently develop these illnesses has not been established. Therefore, the potential benefit of treatment continuation with somatropin in patients experiencing acute critical illnesses should be weighed against the potential risk.

Carcinogenesis and Mutagenesis

Carcinogenicity and mutagenicity studies have not been conducted with Norditropin®.

Leukemia has been reported in a small number of growth hormone deficient patients, treated with growth hormone. Based on the current evidence, experts cannot conclude that growth hormone therapy is responsible for these occurrences. Analysis of somatropin treatment in 54,996 children monitored over a period of 20 years, revealed no increased risk of leukemia.

<u>Neoplasms</u>

Treatment with growth hormone may have an increased risk of developing neoplasm.

There is no evidence for increased risk of new primary cancers in patients treated with somatropin. In patients in complete remission from tumours or malignant disease, somatropin therapy has not been associated with an increased relapse rate.

Secondary Neoplasm in Survivors of Childhood Cancer

In childhood cancer survivors, an increased risk of a second neoplasm (benign and malignant) has been reported in patients treated with growth hormone. Intracranial tumours, in particular meningiomas in patients treated with radiation to the head for their first neoplasm, were the most common of the second neoplasms. However, in childhood cancer survivors, no increased risk of primary cancer recurrence has been reported in patients treated with growth hormone.

Patients who have achieved complete remission of malignant disease should be followed closely for relapse after commencement of somatropin therapy. Somatropin treatment should be interrupted in case of any development or reoccurrence of malignant disease.

New Malignancy During Treatment

Because pediatric patients with certain rare genetic causes of short stature have an increased risk of developing malignancies, thoroughly consider the risks and benefits of starting Norditropin[®] in these patients. If Norditropin[®] is initiated, carefully monitor patients for development of neoplasms.

Monitor all patients receiving Norditropin[®] carefully for increased growth, or potential malignant changes, of pre-existing nevi. Advise patients/caregivers to report marked changes in behavior, onset of headaches, vision disturbances and/or changes in skin pigmentation or changes in the appearance of pre-existing nevi.

Cardiovascular

Fluid retention (edema, arthralgia, carpal tunnel syndrome) may occur [see <u>8 ADVERSE</u> <u>REACTIONS</u>, General]. Clinical manifestations of fluid retention are usually transient and dosedependent. A dose reduction may be necessary.

Congenital Disorders

Prader-Willi Syndrome (PWS)

There have been reports of sleep apnea and fatalities after initiating therapy with growth hormone in pediatric patients with Prader-Willi syndrome who had one or more of the following risk factors:

- severe obesity,
- history of upper airway obstruction or sleep apnea, or
- unidentified (i.e., previously undiagnosed/mildly symptomatic) respiratory infection.

Male patients with one or more of these factors may be at greater risk than females.

Patients with Prader-Willi syndrome should be evaluated for signs of upper airway obstruction and sleep apnea before initiation of treatment with growth hormone.

If during treatment with growth hormone, patients show signs of upper airway obstruction (including onset of or increased snoring) and/or new onset of sleep apnea, treatment should be interrupted and the patients should be treated as indicated.

All patients with Prader-Willi syndrome treated with growth hormone should also have effective weight control and be monitored for signs of respiratory infection, which should be diagnosed as early as possible and treated aggressively. Norditropin[®] is not indicated for the treatment of pediatric patients who have growth failure due to genetically confirmed Prader-Willi syndrome [see <u>2 CONTRAINDICATIONS</u> 2and <u>3 SERIOUS WARNINGS AND PRECAUTIONS BOX</u>].

Turner Syndrome

Patients with Turner syndrome may be at increased risk for development of intracranial hypertension therefore these patients should be evaluated for signs and symptoms of intracranial hypertension and treated aggressively before initiation of treatment with growth hormone [see <u>7 WARNINGS AND PRECAUTIONS</u>, Intracranial Hypertension and Monitoring and Laboratory Tests].

Patients with Turner syndrome should be evaluated carefully for otitis media and other ear disorders, since these patients have an increased risk of ear or hearing disorders. Somatropin treatment may increase the occurrence of otitis media in patients with Turner syndrome [see <u>7</u> <u>WARNINGS AND PRECAUTIONS</u>, Monitoring and Laboratory Tests and <u>Clinical Trials in</u> <u>Children with Turner Syndrome (TS)</u>]. In the presence of ear infection or hearing disorders, these patients should be treated as indicated.

Patients with Turner syndrome are at risk for cardiovascular disorders (e.g. stroke, aortic aneurysm/dissection, and hypertension) and these conditions should be monitored closely before and during treatment with growth hormone [see <u>7 WARNINGS AND PRECAUTIONS</u>, Monitoring and Laboratory Tests].

Patients with Turner syndrome have an inherently increased risk of developing autoimmune thyroid disease. Therefore, patients should have periodic thyroid function tests and be treated as indicated [see <u>7 WARNINGS AND PRECAUTIONS</u>, Endocrine and Metabolism and Monitoring and Laboratory Tests].

<u>Note</u>: Skeletal abnormalities including scoliosis are commonly seen in untreated Turner syndrome patients [see <u>7 WARNINGS AND PRECAUTIONS</u>, General].

Dependence/Tolerance

Inappropriate use of growth hormone by individuals who do not have indications for which growth hormone is approved, may result in clinically significant negative health consequences [see <u>8 ADVERSE REACTIONS</u>].

Growth hormone is not a drug of dependence.

Driving and Operating Machinery

Norditropin® does not affect the use of any machines or the ability to drive safely.

Drug Interactions

Caution is recommended when administering growth hormone with compounds that are metabolized by the CYP450 or CYP3A4 liver enzymes (e.g. corticosteroids, sex steroids, anticonvulsants, cyclosporine and others) [see <u>9 DRUG INTERACTIONS</u>].

Careful monitoring is advisable when growth hormone is administered in combination with other drugs known to be metabolized by CYP450 or CYP3A4 liver enzymes.

Concomitant glucocorticoid treatment may inhibit the growth promoting effect of growth hormone. Growth hormone deficient children with coexisting ACTH deficiency should have their glucocorticoid replacement dose carefully adjusted to avoid an inhibitory effect on growth.

High doses of androgens, estrogens or anabolic steroids can accelerate bone maturation and inhibit an increase in growth.

The physician should be consulted when using other medications in addition to growth hormone products [see <u>7 WARNINGS AND PRECAUTIONS</u>, Information for Patients and <u>PATIENT</u> <u>MEDICATION INFORMATION</u>).

Endocrine and Metabolism

Treatment with somatropin may decrease insulin sensitivity, particularly at higher doses. New onset type 2 diabetes mellitus has been reported in patients taking somatropin. Previously undiagnosed impaired glucose tolerance and overt diabetes mellitus may be unmasked during somatropin treatment. Therefore, glucose levels should be monitored periodically in all patients treated with somatropin, especially in those with risk factors for diabetes mellitus, such as obesity, Turner syndrome, or a family history of diabetes mellitus. Patients with pre-existing type 1 or type 2 diabetes mellitus or impaired glucose tolerance should be monitored closely during somatropin therapy. The doses of antihyperglycemic drugs (i.e., insulin or oral/injectable agents) may require adjustment when somatropin therapy is instituted in these patients.

In patients with hypopituitarism (multiple hormone deficiencies), standard hormonal replacement therapy should be monitored closely when growth hormone therapy is administered [see $\underline{7}$ <u>WARNINGS AND PRECAUTIONS</u>, Monitoring and Laboratory Tests].

Hypothyroidism may develop during treatment with growth hormone [see <u>8 ADVERSE</u> <u>REACTIONS</u>].

Growth hormone can affect the metabolism of thyroid hormones by increasing the extrathyroidal conversion of T4 to T3 and this lowering effect on T4 may unmask incipient central hypothyroidism in hypopituitary patients.

Thyroid function should be evaluated before starting growth hormone therapy and regularly assessed during treatment, not less frequently than annually [see <u>7 WARNINGS AND</u> <u>PRECAUTIONS</u>, Monitoring and Laboratory Tests].

Patients with Turner syndrome have an inherently increased risk of developing autoimmune thyroid disease and primary hypothyroidism. In patients with GHD, central (secondary) hypothyroidism may first become evident or worsen during growth hormone treatment. If hypothyroidism is diagnosed in the course of growth hormone therapy, it should be corrected according to clinical practice.

Note:

- Growth hormone therapy can be followed by a transient phase of hypoglycemia, then by an increase in blood glucose levels despite high insulin concentrations. To detect insulin resistance, patients should be monitored for evidence of glucose intolerance.
- Growth hormone therapy may affect the metabolism of glucocorticoids, by inhibiting the microsomal enzyme 11β-hydroxysteroid dehydrogenase type 1 (11βHSD-1) which is required for the conversion of cortisone to its active metabolite, cortisol, in hepatic and adipose tissue. Individuals with untreated growth hormone deficiency have relative increases

in 11 β HSD-1 and serum cortisol. Introduction of growth hormone therapy may result in inhibition of 11 β HSD-1 and reduced serum cortisol concentrations. In consequence, previously undiagnosed central (secondary) hypoadrenalism may be unmasked and glucocorticoid replacement may be required in patients treated with growth hormones.

- Patients treated with glucocorticoid replacement therapy for previously diagnosed hypoadrenalism may require an increase in their maintenance or stress doses following initiation of somatropin therapy; this may be especially true for patients treated with cortisone acetate and prednisone since conversion of these drugs to their biologically active metabolites is dependent on the activity of 11βHSD-1 [see <u>7 WARNINGS AND</u> <u>PRECAUTIONS</u>, Monitoring and Laboratory Tests].
- Growth hormone also enhances the activity of CYP3A4, a cytochrome P450 enzyme involved in glucocorticoid catabolism. Therefore, growth hormone therapy may both unmask unsuspected adrenocorticotropic hormone (ACTH) deficiencies and negate low replacement glucocorticoid doses used in secondary adrenal insufficiency (AI) by decreasing the availability of cortisol. Patients starting growth hormone therapy may require adjustments in their glucocorticoid replacement doses, and stress doses.

Immune

Local Allergic Reactions

With growth hormone therapies patients may experience redness, swelling, pain, inflammation, or itching at the site of injection [see <u>8 ADVERSE REACTIONS</u>]. Most of these minor reactions usually resolve in a few days to a few weeks. They may occur if the injection is not properly made (irritants in the skin cleansing agent or poor injection technique), or if the patient is allergic to the growth hormone or any excipients [see <u>2 CONTRAINDICATIONS</u>].

Rarely, subcutaneous administration of growth hormone products can result in lipoatrophy (depression in the skin) or lipohypertrophy (enlargement or thickening of tissue). Patients should be advised to consult their physician if they notice any of these conditions.

Continuous rotation of the injection site within a given area may help reduce or prevent these reactions. On rare occasion, injection site reactions may require discontinuation of therapy.

Systemic Reactions

Systemic allergic reactions have rarely occurred with growth hormone therapy. These reactions may be characterized by generalized rash (with pruritus), shortness of breath, wheezing, angioneurotic edema and drop of blood pressure [see <u>8 ADVERSE REACTIONS</u>]. Severe cases of generalized allergy including anaphylactic reaction may be life threatening [see <u>2</u> <u>CONTRAINDICATIONS</u>]. If any serious hypersensitivity or allergic reactions occur, growth hormone therapy should be discontinued immediately and appropriate therapy initiated as per general guidelines.

Antibody Production

As with all protein pharmaceuticals, a small percentage of patients may develop antibodies during treatment with growth hormone. Patients who have demonstrated an allergic reaction to other growth hormone products may demonstrate an allergic reaction to Norditropin[®] [see <u>8</u> <u>ADVERSE REACTIONS</u>].

If growth deceleration is observed that is not attributable to another cause, the physician should consider testing the patient for antibodies to growth hormone [see <u>7 WARNINGS AND</u> <u>PRECAUTIONS</u>, Monitoring and Laboratory Tests].

Information for Patients

Patients and/or their parents should be informed about potential advantages and disadvantages of growth hormone therapy including the possible side effects. If home use is determined to be desirable by the physician, patients should also be offered instruction for use of injection devices, storage, travelling and other pertinent information (see <u>PATIENT MEDICATION</u> <u>INFORMATION</u>).

Female patients should be advised to inform their doctor if they are pregnant or are contemplating pregnancy. Careful monitoring, as well as general health is essential in pregnant patients (see <u>7.1 Special Populations</u> and <u>PATIENT MEDICATION INFORMATION</u>).

Intracranial Hypertension (IH)

Very rare cases of benign intercranial hypertension have been reported. If appropriate, growth hormone treatment should be discontinued.

Intracranial hypertension with papilledema, visual changes, headache, nausea, and/or vomiting has been reported in a small number of patients treated with growth hormone products. Symptoms usually occurred within the first eight (8) weeks after the initiation of growth hormone therapy. In all reported cases, IH-associated signs and symptoms rapidly resolved after discontinuation of therapy or a reduction of the growth hormone dose.

Funduscopic examination of patients should be performed routinely before initiating treatment with growth hormone to exclude pre-existing papilledema, and periodically during the course of growth hormone therapy. If papilledema is observed by fundoscopy during growth hormone treatment, treatment should be stopped. Patients with Turner syndrome may be at increased risk for the development of IH [see <u>7 WARNINGS AND PRECAUTIONS</u>, Congenital Disorders, Turner Syndrome and Monitoring and Laboratory Tests].

Monitoring and Laboratory Tests

In Turner syndrome and SGA children it is recommended to measure the IGF-I level before start of treatment and twice a year thereafter. If on repeated measurements IGF-I levels exceed +2 SD compared to references for age and pubertal status, consider reducing the dose to achieve an IGF-I level within the normal range.

Patients with Prader-Willi syndrome should be evaluated for signs of upper airway obstruction and sleep apnea before initiation of treatment with growth hormone. If during treatment with growth hormone patients show signs of upper airway obstruction (including onset of or increased snoring) and /or new onset of sleep apnea, treatment should be interrupted. All patients with Prader-Willi syndrome treated with growth hormone should also have effective weight control and be monitored for signs of respiratory infection, which should be diagnosed as early as possible and treated aggressively.

Patients with Turner syndrome should be evaluated carefully for otitis media and other ear disorders, since these patients have an increased risk of ear or hearing disorders. Norditropin[®] treatment may increase the occurrence of otitis media in patients with Turner syndrome [see <u>Clinical Trials in Children with Turner Syndrome (TS)</u>].

Patients with Turner syndrome are at risk for cardiovascular disorders (e.g. stroke, aortic aneurysm/dissection, and hypertension) and these conditions should be monitored closely.

Patients with Turner syndrome have an inherently increased risk of developing autoimmune thyroid disease. Therefore, patients should have periodic thyroid function tests and be treated as indicated [see <u>7 WARNINGS AND PRECAUTIONS</u>, Endocrine and Metabolism].

Monitoring of growth of hands and feet is recommended in Turner syndrome patients treated with growth hormone. A dose reduction to the lower end of the dose range should be considered if increased growth is observed.

Because human growth hormone may induce a state of insulin resistance, patients should be observed for evidence of glucose intolerance. Patients with diabetes or glucose intolerance should be monitored closely during therapy with growth hormone. In Turner syndrome and SGA children it is recommended to measure fasting insulin and blood glucose before start of treatment and annually thereafter. In patients with increased risk of diabetes mellitus (e.g. familial history of diabetes, obesity, severe insulin resistance, acanthosis nigricans) oral glucose tolerance testing (OGTT) should be performed. If overt diabetes occurs, somatropin should not be administered.

Patients receiving somatropin therapy who have or are at risk for pituitary hormone deficiency(s) may be at risk for reduced serum cortisol levels and/or unmasking of central (secondary) hypoadrenalism. In addition, patients treated with glucocorticoid replacement for previously diagnosed hypoadrenalism may require an increase in their maintenance or stress doses following initiation of Norditropin[®] treatment. Monitor patients for reduced serum cortisol levels and/or need for glucocorticoid dose increases in those with known hypoadrenalism [see <u>7</u> <u>WARNINGS AND PRECAUTIONS</u>, Endocrine and Metabolism].

In patients with hypopituitarism (multiple hormonal deficiencies) standard hormonal replacement therapy should be monitored closely when growth hormone therapy is administered.

Hypothyroidism may develop during treatment with growth hormone. Inadequate treatment of hypothyroidism may prevent optimal response to growth hormone. Thyroid function should be evaluated before starting growth hormone therapy and regularly assessed during treatment and should be treated with thyroid hormone when indicated.

Serum levels of inorganic phosphorus, alkaline phosphatase, and parathyroid hormone (PTH) may increase with growth hormone therapy.

Patients on growth hormone therapy should be monitored for the emergence of any new malignancy and the treatment discontinued if a new tumour or signs of relapse are detected.

Bone age should be monitored periodically during growth hormone administration especially in patients who are pubertal and/or receiving concomitant thyroid replacement therapy. Under these circumstances, epiphyseal maturation may progress rapidly.

Patients with growth hormone deficiency secondary to an intracranial lesion should be examined frequently for progression or recurrence of the underlying disease process.

Patients with an intra or extracranial neoplasia in remission who are receiving treatment with growth hormone should be examined carefully and at regular intervals by the physician. Patients developing neoplasia should be reported to Health Canada by the treating physician.

In short children born SGA other medical reasons or treatments that could explain growth

disturbance should be ruled out before starting treatment.

For SGA patients, it is recommended to measure IGF-I level before start of treatment and twice a year thereafter. If on repeated measurements IGF-I levels exceed +2 SD compared to references for age and pubertal status, the IGF-I / IGFBP-3 ratio could be taken into account to consider dose adjustment.

Experience in initiating treatment in SGA patients near onset of puberty is limited. It is therefore not recommended to initiate treatment near onset of puberty. Experience with SGA patients with Silver-Russel syndrome is limited.

Some of the height gain obtained with treating short children born SGA with somatropin may be lost if treatment is stopped before final height is reached.

In case of persistent edema or severe paresthesia the dosage should be decreased in order to avoid the development of carpal tunnel syndrome. Growth hormone deficiency in the adult is a lifelong condition and should be treated accordingly, however experience with patients over sixty years and experience with prolonged treatment is limited.

Growth hormone administration is followed by a transient phase of hypoglycemia of approximately 2 hours, then from 2-4 hours onward by an increase in blood glucose levels despite high insulin concentrations. To detect insulin resistance, patients should be monitored for evidence of glucose intolerance.

Idiopathic intracranial hypertension has been recognized as a complication (early in treatment usually) of growth hormone treatment. The diagnosis is made on the basis of clinical symptoms such as severe, persistent or recurrent headache, visual problems, nausea and/or vomiting, papilledema and temporal relationship to growth hormone. Physicians and parents should be attentive to relevant symptoms such as headache and visual problems in patients under growth hormone therapy. Fundoscopic examination should be performed routinely before initiating treatment with growth hormones to exclude pre-existent papilledema and repeated if there is any clinical suspicion. If papilledema is confirmed by fundoscopy, growth hormone treatment should be stopped. It can be restarted at a lower dose after idiopathic-intracranial hypertension has resolved which occurs rapidly when treatment is withdrawn. If growth hormone treatment is restarted, careful monitoring for symptoms of intracranial hypertension is necessary, and treatment should be discontinued if intracranial hypertension recurs. At present, there is insufficient evidence to guide clinical decision making in patients with resolved intracranial hypertension.

Legg-Calvé-Perthes disease may occur more frequently in patients with short stature.

Musculoskeletal

Increased tissue turgor (non-edematous swelling, particularly in the hands and feet) and musculoskeletal discomfort (pain, swelling and/or stiffness) may occur during treatment with growth hormone [see <u>8 ADVERSE REACTIONS</u>]. These symptoms may resolve spontaneously, with analgesic therapy, or after reducing the dosage [see <u>4 DOSAGE AND ADMINISTRATION</u>].

Carpal tunnel syndrome may occur during treatment with growth hormone [see <u>8 ADVERSE</u> <u>REACTIONS</u>]. If the symptoms of carpal tunnel syndrome do not resolve by decreasing the dosage of growth hormone, it is recommended that treatment be discontinued.

Patients with endocrine disorders, including growth hormone deficiency and Turner syndrome have a higher incidence of slipped capital femoral epiphyses. Any child with the onset of a limp or complaining of hip or knee pain during growth hormone therapy should be evaluated [see <u>7</u> <u>WARNINGS AND PRECAUTIONS</u>, Monitoring and Laboratory Tests].

Pancreatitis in Children

Children treated with growth hormone may have an increased risk of developing pancreatitis compared to adults. Published literature indicates that girls who have Turner syndrome generally may be at greater risk than other growth hormone-treated children. Although rare, pancreatitis should be considered in growth hormone-treated children who develop severe abdominal pain.

Renal / Hepatic / Biliary / Pancreatic Impairments

The safety of Norditropin[®] has not been established in patients with renal, hepatic, biliary or pancreatic impairments.

Growth hormone requirements may need to be adjusted in patients with renal and/or hepatic and/or biliary and/or pancreatic impairments.

Reproductive Health: Female and Male Potential

No adequate and well-controlled studies with Norditropin[®] in reproduction studies have been performed. For animal data, see <u>16 NON-CLINICAL TOXICOLOGY</u>).

7.1 Special Populations

7.1.1 Pregnant Women

There are no adequate and well controlled studies in pregnant women. It is not known whether growth hormones can cause fetal harm when administered to a pregnant woman or can affect reproduction capacity. Therefore, Norditropin[®] should be used during pregnancy only if clearly indicated and under medical supervision.

For effects in animal reproductive studies see <u>16 NON-CLINICAL TOXICOLOGY</u>).

Patients should inform their doctor if they are pregnant or are contemplating pregnancy.

7.1.2 Breast-feeding

It is not known whether growth hormones are excreted in human milk. There are no adequate and well-controlled studies in nursing women. Therefore, growth hormones should be used with caution in nursing women.

Due to the large molecular weight, it is unlikely that somatropin would be passed intact into the maternal milk, and absorption of intact protein from the gastrointestinal tract of the infant is also unlikely. However, secretion of breakdown products of the drug in breast milk has not been studied. Because many drugs are excreted in human milk, caution should be exercised when growth hormone is administered to a nursing mother.

7.1.3 Pediatrics

The stimulation of longitudinal growth in children can only be expected until the epiphysial discs are closed. Patients with endocrine disorders, including growth hormone deficiency, may develop slipped capital epiphyses more frequently. Any pediatric patient with onset of a limp during growth hormone therapy should be evaluated.

7.1.4 Geriatrics

Norditropin[®] is not indicated for use in adults. The safety and effectiveness of Norditropin[®] in patients aged 65 and over has not been evaluated in clinical studies.

Elderly patients may be more prone to develop adverse reactions.

Obese individuals are more likely to manifest adverse effects when treated with a weight-based regimen.

8 ADVERSE REACTIONS

8.1 Adverse Reaction Overview

The most common adverse events in the two key pediatric studies in GHD were childhood infections of mild/moderate severity normally seen in children.

The most frequent adverse events in the 2 key pediatric trials in SGA were common infections of childhood, such as bronchitis, pharyngitis, gastroenteritis, otitis media, influenza and upper respiratory tract infection.

In two clinical studies where children with Turner syndrome were treated until final height with various doses of Norditropin[®], the most frequently reported adverse events were common childhood diseases including influenza-like illness, otitis media, upper respiratory tract infection, otitis externa, gastroenteritis and eczema.

In one clinical study in children with Noonan syndrome treated with Norditropin[®], the most frequently observed adverse events were common childhood diseases including general infections, respiratory tract infections, gastroenteritis, otitis media, eczema and pyrexia.

General

Growth hormone deficient patients are characterized by extracellular volume deficit. When treatment with somatropin is initiated, this deficit is corrected. Fluid retention with peripheral edema may occur especially in adults. Mild arthralgia, muscle pain and paresthesia may also occur, but is usually self-limiting. The symptoms are usually transient, dose dependent and may require transient dose reduction.

Adverse reactions in children are uncommon or rare.

8.2 Clinical Trial Adverse Reactions

Because clinical trials are conducted under very specific conditions, the adverse reaction rates observed in the clinical trials may not reflect the rates observed in practice and should not be compared to the rates in the clinical trials of another drug. Adverse reaction information from

clinical trials is useful for identifying drug-related adverse events and for approximating rates.

8.2.1 Clinical Trial Adverse Reactions - Pediatrics

Clinical Trials in Pediatric Growth Hormone Deficiency (GHD)

The safety population in GHD consisted of 697 children, of which 150 children were from the two key trials, and 547 children were from the supportive trials in GHD. The two key trials provided treatment up to two years with Norditropin[®] at doses up to 0.10 mg/kg/day. For a list of Adverse Drug Reactions refer to Table 1.

		Study 1 (GHD))	Study 2 (GHD)				
	0.025 mg/kg/da y	0.050 mg/kg/da y	/ 0.100 mg/kg/da y	IGF-I dosing [-0.5 to +0.5]	IGF-I dosing [+1.5 to +2.5]	Conventional 0.040 mg/kg/day		
Number of Subjects	31	35	31	26	18	9		
	N (%)	N (%)	N (%)	N (%)	N (%)	N (%)		
Adverse Reaction	5 (16.1)	9 (25.7)	5 (16.1)	12 (46.2)	9 (50.0)	3 (33.3)		
Application Site Injection Site Abscess Injection Site Atrophy Injection Site Hematoma Injection Site Inflammation Injection Site Pain Injection Site Reaction	- - 1 (3.2) -	- - 2 (5.7) 2 (5.7) -		1 (3.8) 1 (3.8) 3 (11.5) - 2 (7.7) 1 (3.8)	3 (16.7) - - 1 (5.6)	- - 1 (11.1) - - -		
Body As A Whole Face Edema Chest Pain Leg Pain Pain Fever	- - - 1 (3.2) -	- - - 1 (2.9) -	- - - 1 (3.2)	1 (3.8) - - 1 (3.8) -	1 (5.6) 1 (5.6) 1 (5.6) - -	- - 1 (11.1) -		
Endocrine System Gynecomastia Hypothyroidism	1 (3.2) 1 (3.2)	1 (2.9)	-	-	-	-		
Fetal Nevus	-	-	-	-	2 (11.1)	-		
Gastro-Intestinal System Vomiting	-	-	-	-	1 (5.6)	1 (11.1)		
Metabolic And Nutritional Periorbital Edema Cachexia Hyperglycemia	1 (3.2) - -	- 1 (2.9) -	1 (3.2) - -	- - -	- - 1 (5.6)	- - -		
Musculo-Skeletal System Arthralgia Bone Disorder Skeletal Pain	-	1 (2.9) - -	- 1 (3.2) -	1 (3.8) - 1 (3.8)	- 1 (5.6) -			
Nervous System Headache Cramps Legs Hyperkinesia Intracranial Hypertension	- - -	- - 1 (2.9) 1 (2.9)	- - -	4 (15.4) 1 (3.8) - -	3 (16.7) - - -	1 (11.1) - - -		
Psychiatric Nervousness	-	-	-	1 (3.8)	-	-		
Resistance Mechanism Viral Infection	-	-	1 (3.2)	-	-	-		

Table 1Summary of Adverse Drug Reactions (Possibly or Probably Related)Occurring at a Frequency of $\geq 1\%$ in Pediatric GHD Trials

		Study 1 (GHD))	Study 2 (GHD)			
	0.025 mg/kg/da	0.050 mg/kg/da	0.100 mg/kg/da	IGF-I dosing [-0.5 to +0.5]	IGF-I dosing [+1.5 to +2.5]	Conventional 0.040 mg/kg/day	
	У	У	У				
Respiratory System							
Pharyngitis	-	-	1 (3.2)	-	-	-	
Rhinitis	-	-	1 (3.2)	-	-	-	
Secondary Terms							
Medication Error	-	-	-	2 (7.7)	-	-	
Other Events	-	-	-	1 (3.8)	-	1 (11.1)	
Skin And Appendages							
Skin Disorder	1 (3.2)	-	-	-	-	-	
Rash	-	1 (2.9)	-	-	-	-	
Alopecia	-	-	-	-	-	1 (11.1)	
White Cell and Res.							
Lymphadenopathy	-	-	-	-	1 (5.6)	-	

N: Number of subjects with an adverse reaction; %: Proportion of subjects having an adverse reaction

The overall safety profile of Norditropin[®] in short children with GHD was similar across trials. Norditropin[®] was safe and well tolerated. The most common adverse events were childhood infections of mild/moderate severity normally seen in children. The majority of adverse events were unlikely to be related to the trial drug. There were no indications of a dose relationship on adverse events in the dose range tested. Most children recovered from their adverse events.

Clinical Trials in Children Born Small for Gestational Age (SGA)

The safety population in SGA consisted of 151 children from 2 clinical trials. The first trial was a long term study in 53 non-GHD children with short stature born SGA and the second trial was conducted in 98 Japanese non-GHD children with short stature born SGA. For a list of Adverse Drug Reactions refer to Table 2.

	Study 1 (Lor	ng-Term SGA)	Study 2 (Short-Term SGA)				
ľ	40/33*	80/67*	Untreated Control	33 µg/kg/day	67 μg/kg/day		
	N (%)	N (%)	N (%)	N (%)	N (%)		
Adverse Reaction	4 (15.4)	5 (18.5)	-	6 (15.8)	15 (39.5)		
Congenital, Familial and Genetic	-	-	-	-	1 (2.6)		
Multiple Epiphyseal Dysplasia	-	-	-	-	1 (2.6)		
General Disorders and Administration Site	-	1 (3.7)	-	2 (5.3)	2 (5.3)		
Conditions							
Pain	-	1 (3.7)	-	-	-		
Application Site Papules	-	-	-	-	1 (2.6)		
Face Edema	-	-	-	1 (2.6)	-		
Injection Site Erythema	-	-	-	-	1 (2.6)		
Injection Site Pruritus	-	-	-	-	1 (2.6)		
Injection Site Swelling	-	-	-	1 (2.6)	-		
Injection Site Urticaria	-	-	-	-	1 (2.6)		
Hepatobiliary System	-	-	-	-	1 (2.6)		
Hepatic Function Abnormal	-	-	-	-	1 (2.6)		

Table 2Summary of Adverse Drug Reactions (Possibly or Probably Related)Occurring at a Frequency of ≥ 1% in Pediatric SGA Trials

	Study 1 (Lor	ig-Term SGA)	Stud	ly 2 (Short-Term	SGA)
	40/33*	80/67*	Untreated Control	33 µg/kg/day	67 μg/kg/day
	N (%)	N (%)	N (%)	N (%)	N (%)
Injury, Poisoning and Procedural Complications	-	-	-	1 (2.6)	-
Joint Dislocation	-	-	-	1 (2.6)	-
Investigations	-	-	-	-	3 (7.9)
Antibody Test Positive	-	-	-	-	2 (5.3)
White Blood Cell Count Increased	-	-	-	-	1 (2.6)
Metabolism and Nutritional	-	-	-	-	2 (5.3)
Glucose Tolerance Impaired	-	-	-	-	2 (5.3)
Musculoskeletal and	1 (3.8)	3 (11.1)	-	2 (5.3)	6 (15.8)
Connective tissue					
Arthralgia	-	1 (3.7)	-	-	4 (10.5)
Bone Disorder	1 (3.8)	1 (3.7)	-	-	-
Pain in Extremity	-	1 (3.7)	-	2 (5.3)	1 (2.6)
Growing Pains	-	-	-	-	1 (2.6)
Nervous System	-	-	-	1 (2.6)	1 (2.6)
Headache	-	-	-	1 (2.6)	-
Hypoesthesia	-	-	-	-	1 (2.6)
Reproductive System and Breast	2 (7.7)	2 (7.4)	-	-	-
Gynecomastia	2 (7.7)	2 (7.4)	-	-	-
Skin and Subcutaneous	1 (3.8)	-	-	1 (2.6)	3 (7.9)
Tissue	1 (2.0)				
Hyperhidrosis	1 (3.8)	-	-	- 1 (2.6)	-
Alopecia Areata Hemorrhage Subcutaneous	-	-	-	1 (2.0)	- 1 (2.6)
Pruritis	-				1 (2.6)
Urticaria	-				1 (2.6)
Ortioana	-	_	_	_	1 (2.0)

N: Number of subjects with an adverse reaction

%: Proportion of subjects having an adverse reaction

*: When calculating the exact doses in μg/kg/day, the children received approximately 40 μg/kg/day and 80 μg/kg/day for the first two years, and hereafter the doses decreased to about 33 μg/kg/day and 67 μg/kg/day during the remainder of the trial.

Study 1 (Long Term):

The most frequent adverse events were common infections of childhood, such as bronchitis, gastroenteritis, otitis media, and upper respiratory tract infection. Other common adverse events included arthralgia, abdominal pain, influenza-like illness, pain, and headache. Adverse Drug Reactions to Norditropin[®] were gynecomastia, bone disorders/pain, and increased sweating. No apparent differences between dose groups were observed. A dose-dependent increase in mean IGF-I SDS within the reference range was seen with Norditropin[®] treatment.

Study 2 (Short Term):

The most common adverse events were common infections of childhood, such as pharyngitis, upper respiratory tract infection, bronchitis, gastroenteritis, influenza, and otitis media. Frequent Adverse Drug Reactions were arthralgia and pain in extremity. Arthralgia and impaired glucose tolerance were only reported in the 0.067 mg/kg/day group. The proportions of subjects with adverse events as well as serious adverse events were comparable among the three treatment groups, but the number of adverse events per subject tended to increase in the active treatment groups and with the higher dose.

Clinical Trials in Children with Turner Syndrome (TS)

The safety population in Turner syndrome consisted of 87 children from two clinical trials. Patients were treated to final height in both studies. A listing of Adverse Events is provided in Table 3.

Table 3	Summary of Adverse Events Occurring at a Frequency of \ge 1% in Turner
	Syndrome (ITT Population)

Synaroline (ITT Populatio	, 	*Study 1			#Study 2	
	(Tota	al - Dose A	, B, C)	(To	tal – Dose	A, B)
	Ν	%	E	Ν	%	E
Number of Patients	68			19		
Adverse Events	68	100.0	1526	18	94.7	103
Blood and Lymphatic System Disorders	7	10.3	9	1	5.3	1
Anemia	4	5.9	5	-	-	-
Coagulopathy	1	1.5	1	-	-	-
Lymphadenitis	- 1	- 1.5	-	1	5.3	1
Lymphadenopathy Splenomegaly	1	1.5	2	-	-	-
				-	-	-
Cardiac disorders	6	8.8	11	-	-	-
Aortic valve stenosis	1	1.5	1	-	-	-
Cardiac disorder	1	1.5	3	-	-	-
Cardiac failure	1	1.5	1	-	-	-
Cardiac valve disease	1	1.5 1.5	1		-	-
Palpitations	2	2.9	3 2			-
Tachycardia				-	-	-
Congenital, Familial and Genetic Disorders	15	22.1	21	-	-	-
Cleft lip	1	1.5	1	-	-	-
Congenital anomaly Congenital hand malformation	3 1	4.4 1.5	3	-	-	-
Congenital joint malformation	2	2.9	2	-	-	-
Congenital musculoskeletal anomaly	2	2.9	2			
Epidermal nevus	2	2.9	3	_	_	-
Pigmented nevus	1	1.5	1	-	-	_
Pterygium colli	2	2.9	2	-	-	-
Spine malformation	6	8.8	6	-	-	-
Ear and Labyrinth Disorders	26	38.2	37	4	21.1	4
Ear disorder	10	14.7	12	1	5.3	1
Ear pain	11	16.2	13	2	10.5	2
Hearing impaired	3	4.4	3	-	-	-
Hypoacusis	8	11.8	8	1	5.3	1
Tympanic membrane perforation	1	1.5	1	-	-	-
Endocrine Disorders	3	4.4	4	-	-	-
Hypothyroidism	2	2.9	2	-	-	-
Thyroid disorder	2	2.9	2	-	-	-
Eye Disorders	21	30.9	30	1	5.3	1
Amblyopia	2	2.9	2	-	-	-
Blepharitis	3	4.4	3	-	-	-
Conjunctivitis	5	7.4	6	-	-	-
Dacryostenosis acquired	1	1.5	1	1.	-	1.
Eye disorder		-	-	1	5.3	1
Eye irritation	1	1.5	1	-	-	-
Eyelid ptosis Myopia	1 8	1.5 11.8	1 8			
Papilledema	8	1.5	8	-		1
rapilieueilla		1.0		1 -	-	-

	[*] Study 1 (Total - Dose A, B, C)			C	[#] Study Total – Dos	
	N	%	Ê	N	%	É.
Strabismus	2	2.9	2	-	-	-
Visual acuity reduced	2	2.9	2	-	-	-
Visual disturbance	3	4.4	3	-	-	-
Gastrointestinal Disorders	26	38.2	47	3	15.8	3
Abdominal discomfort	2	2.9	2	-	-	-
Abdominal pain	9	13.2	10	-	-	-
Abdominal pain lower	-	-	-	1	5.3	1
Abdominal pain upper	1	1.5	1	-	-	-
Abdominal symptom	1	1.5	1	-	-	-
Aphthous stomatitis	2	2.9	3	-	-	-
Constipation	2	2.9	3	-	-	-
Diarrhea	8	11.8	8	-	-	-
Dyspepsia	1	1.5	1	-	-	-
Enteritis	1	1.5	1	-	-	-
Gingival hyperplasia	1	1.5	1	-	-	-
Gingivitis	1	1.5	1	-	-	-
Hemorrhoids	1	1.5	1	-	-	-
Irritable bowel syndrome	1	1.5	1	-	-	-
Nausea	1	1.5	1	-	-	-
Oral mucosal eruption	1	1.5	1	-	-	-
Parotid gland enlargement	1	1.5	1	-	-	-
Tooth disorder	2	2.9	2	-	-	-
Vomiting	4	5.9	8	2	10.5	2
General Disorders and Administration Site	57	83.8	152	14	73.7	18
Conditions						
Adverse event	1	1.5	1	-	-	-
Chest pain	1	1.5	1	-	-	-
Cyst	2	2.9	2	-	-	-
Fatigue	5	7.4	5	-	-	-
Influenza like illness	54	79.4	125	10	52.6	12
Injection site hematoma	-	-	-	1	5.3	1
Injection site reaction	-	-	-	1	5.3	1
Malaise	2	2.9	3	-	-	-
Edema	1	1.5	1	-	-	-
Edema peripheral	6	8.8	6	2	10.5	2
Pain	5	7.4	5	1	5.3	1
Pyrexia	1	1.5	1	1	5.3	1
Swelling	1	1.5	2	-	-	-
Hepatobiliary Disorders	1	1.5	1	-	-	-
Jaundice	1	1.5	1	-	-	-
Immune System Disorders	4	5.9	5	-	-	-
Hypersensitivity	4	5.9	4	-	-	-
Seasonal allergy	1	1.5	1	-	-	-

	(T - 1	*Study 1		(7.	#Study 2	
	(10ta	al - Dose A	, <u>в, с)</u> Е	N (10	otal – Dose %	<u>А, В)</u> Е
Infections and Infestations	66	97.1	777	14	73.7	47
Bacterial infection	10	14.7	13	1	5.3	1
Bronchitis	21	30.9	34	4	21.1	4
Candidiasis	1	1.5	2	-	-	-
Croup infectious	1	1.5	1	-	-	-
Cystitis	8	11.8	10	-	-	-
Dermatitis infected	1	1.5	1	-	-	-
Erysipelas	1	1.5		-	-	-
Eye infection		1.5			_	
Folliculitis		1.5		1	5.3	1
Fungal infection	6	8.8	10		5.5	-
Fungarmection	2	0.0 2.9	3	1	- 5.3	
	2	2.9 41.2	3 40	4	21.1	1
Gastroenteritis						-
Herpes simplex	2	2.9	2	-	-	-
Herpes zoster	1	1.5	1	1	5.3	1
Infection	11	16.2	12	1	5.3	1
Onychomycosis	1	1.5	1	-	-	-
Otitis externa	29	42.6	66	4	21.1	4
Otitis media	53	77.9	346	9	47.4	16
Paronychia	1	1.5	1	-	-	-
Pharyngitis	24	35.3	39	-	-	-
Pneumonia	1	1.5	1	-	-	-
Rhinitis	8	11.8	10	-	-	-
Sinusitis	17	25.0	25	1	5.3	1
Skin infection	4	5.9	14	2	10.5	2
Tonsillitis	20	29.4	23	1	5.3	2
Upper respiratory tract infection	39	57.4	96	3	15.8	9
Urinary tract infection	5	7.4	5	-	-	-
Vaginitis	1	1.5	1	-	-	_
Viral infection	15	22.1	17	_	-	
Vulvovaginitis	1	1.5	1	_	_	
-						
Injury, Poisoning and Procedural	19	27.9	26	3	15.8	3
Complications	-	7.4	-			
Fracture	5	7.4	5	-	-	-
Injury	15	22.1	20	3	15.8	3
Tibia fracture	1	1.5	1	-	-	-
Investigations	5	7.4	5	-	-	-
Bleeding time prolonged	1	1.5	1	-	-	-
Hemoglobin decreased	3	4.4	3	-	-	-
Weight increased	1	1.5	1	-	-	-
Metabolism and Nutrition Disorders	1	1.5	1	-	-	-
Hypocalcemia	1	1.5	1	-	-	-

	[*] Study 1 (Total - Dose A, B, C)		[#] Study 2 (Total – Dose A, B)			
	N (10)	8 - 105e A	<u>к, в, с)</u> Е	N	(10tal – DOS %	<u>е А, Б)</u> Е
Musculoskeletal and Connective Tissue	34	50.0	58	1	5.3	1
Disorders	54	30.0	50	'	5.5	'
Arthralgia	5	7.4	6	_	_	_
Arthropathy	1	1.5	1	-	-	-
		11.8	10		-	-
Back pain	8 7	10.3	15		-	-
Bone development abnormal				1	5.3	1
Bone disorder	9	13.2	10	-	-	-
Epiphysiolysis	1	1.5	1	-	-	-
Joint swelling	1	1.5	1	-	-	-
Myalgia	2	2.9	2	-	-	-
Neck pain	1	1.5	1	-	-	-
Osteoarthritis	1	1.5	2	-	-	-
Osteoporosis	1	1.5	1	-	-	-
Pathological fracture	1	1.5	1	-	-	-
Scoliosis	2	2.9	2	-	-	-
Tendon disorder	4	5.9	4	-	-	-
Tendonitis	1	1.5	1	-	-	-
Neoplasms Benign, Malignant and	8	11.8	11	3	15.8	4
Unspecified (including cysts and polyps)						
Cholesteatoma	1	1.5	1	-	-	-
Hair follicle tumour benign	1	1.5	2	-	-	-
Melanocytic nevus	-	-	-	2	10.5	3
Neoplasm	2	2.9	2	-	-	-
Pseudo lymphoma	1	1.5	1	-	-	-
Skin papilloma	4	5.9	5	1	5.3	1
	-	0.0	-	'		•
Nervous System Disorders	27	39.7	59	3	15.8	3
Autism	1	1.5	1	-	-	-
Disturbance in attention	1	1.5	1	-	-	-
Dizziness	4	5.9	4	1	5.3	1
Epilepsy	1	1.5	7	1	5.3	1
Headache	19	27.9	38	1	5.3	1
Loss of consciousness	1	1.5	1	-	-	-
Migraine	3	4.4	3	-	-	-
Nystagmus	1	1.5	1	-	-	-
Paresthesia	1	1.5	1	-	-	-
Psychomotor hyperactivity	1	1.5	2	-	_	_
r sychomotor hyperactivity		1.5	2	_	_	_
Psychiatric Disorders	7	10.3	8	-	-	-
Depression	1	1.5	2	-	-	-
Insomnia	1	1.5	1	-	-	-
Personality disorder	2	2.9	2	-	-	-
Psychotic disorder	1	1.5	1	-	_	-
Sleep disorder	2	2.9	2	_	_	_
•						
Renal and Urinary Disorders	7	10.3	9	-	-	-
Dysuria	1	1.5	1	-	-	-
Enuresis	3	4.4	3	-	-	-
Hypercalciuria	1	1.5	2	-	-	-
Nocturia	1	1.5	1	-	-	-
Renal disorder	1	1.5	1	-	-	-
Urinary incontinence	1	1.5	1	-	-	-
-						
Reproductive System and Breast Disorders	3	4.4	3	1	5.3	1
Breast pain	1	1.5	1	-	-	-
Genital pruritus female	1	1.5	1	-	-	-
Vaginal discharge	1	1.5	1	-	-	-
Vaginal hemorrhage	-	-	-	1	5.3	1
	1					

	[*] Study 1			[#] Study 2		
	(Total - Dose A, B, C)		(Total – Dose A, B)			
	Ν	%	E	Ν	%	E
Respiratory, thoracic and mediastinal	11	16.2	24	3	15.8	3
disorders						
Asthma	1	1.5	1	-	-	-
Cough	3	4.4	4	2	10.5	2
Epistaxis	4	5.9	9	1	5.3	1
Hyperventilation	1	1.5	1	-	-	-
Laryngeal edema	2	2.9	3	-	-	-
Laryngospasm	1	1.5	1	-	-	-
Pharyngolaryngeal pain	2	2.9	2	-	-	-
Pulmonary hypertension	1	1.5	1	-	-	-
Rhinitis allergic	1	1.5	2	-	-	-
Skin and Subcutaneous Tissue Disorders	37	54.4	81	8	42.1	13
Acne	1	1.5	1	-	-	-
Alopecia	3	4.4	4	-	-	-
Dermatitis	3	4.4	3	-	-	-
Dermatitis allergic	1	1.5	1	-	-	-
Dry skin	-	-	-	1	5.3	1
Eczema	21	30.9	40	6	31.6	8
Erythema	1	1.5	1	-	-	-
Erythema multiforme	1	1.5	1	-	-	-
Exanthem	2	2.9	2	-	-	-
Hyperhidrosis	3	4.4	3	-	-	-
Keloid scar	3	4.4	4	-	-	-
Melanosis	-	-	-	1	5.3	1
Nail disorder	1	1.5	1	-	-	-
Pigmentation disorder	2	2.9	2	-	-	-
Psoriasis	1	1.5	1	2	10.5	2
Rash	2	2.9	2	-	-	-
Skin depigmentation	2	2.9	2	-	-	-
Skin discolouration	-	-	-	1	5.3	1
Skin disorder	5	7.4	6	-	-	-
Skin striae	2	2.9	2	-	-	-
Swelling face	1	1.5	2	-	-	-
Vitiligo	3	4.4	3	-	-	-
	10	07.0	400			
Surgical and Medical Procedures	46	67.6	136	-	-	-
Adenoidectomy	10	14.7	11	-	-	-
Adenotonsillectomy	6	8.8	6	-	-	-
Cast removal	1	1.5	1	-	-	-
Ear operation	3	4.4	4	-	-	-
Ear tube insertion	23	33.8	57	-	-	-
Ear tube removal	3	4.4	3	-	-	-
Eye muscle operation	1	1.5	1	-	-	-
Facial operation	3	4.4	3	1-	-	-
Gingival operation	1	1.5	1	-	-	-
Mitral valve repair	1	1.5	1	1-	-	-
Myringoplasty Nail operation	1	1.5	1	-	-	-
Nail operation	1 2	1.5 2.9	4 2	1-	-	-
Nasal aspiration				1-	-	-
Nasal sinus drainage	1	1.5	1	-	-	-
Orthodontic procedure	9	13.2	11	1-	-	-
Orthopedic procedure	1	1.5	3	-	-	-
Plastic surgery	1	1.5	1	-	-	-
Plastic surgery to the face	1	1.5	1	-	-	-
Polypectomy	4	5.9	5	-	-	-
Skin neoplasm excision	7	10.3	8	1 -	-	-
Surgery	1	1.5	1	-	-	-
Tendon sheath lesion excision	1	1.5	1	-	-	-

	(Т	[*] Study 1 (Total - Dose A, B, C)			[#] Study 2 (Total – Dose A, B)		
	N	%	E	Ν	%	E	
Tonsillectomy	4	5.9	4	-	-	-	
Tooth extraction	3	4.4	3	-	-	-	
Tooth repair	1	1.5	1	-	-	-	
Wart excision	1	1.5	1	-	-	-	
Vascular Disorders	8	11.8	11	1	5.3	1	
Angiopathy	1	1.5	1	-	-	-	
Aortic dissection	1	1.5	1	-	-	-	
Flushing	-	-	-	1	5.3	1	
Hypertension	2	2.9	2	-	-	-	
Lymphedema	4	5.9	6	-	-	-	
Orthostatic hypotension	1	1.5	1	-	-	-	

N = Number of subjects with adverse event; % = Frequency of subjects with event; E = Number of adverse events * Study 1: Dose A = 0.045 mg/kg/day; Dose B = 0.045 - 0.067 mg/kg/day; Dose C = 0.045 - 0.067 - 0.090 mg/kg/day # Study 2: Dose A = 0.067 mg/kg/day at evening; Dose B = 0.022 mg/kg/day at morning and 0.045 mg/kg/day at evening (0.067 mg/kg/day)

In two clinical studies where children with Turner syndrome were treated until final height with various doses of Norditropin[®], the most frequently reported adverse events were common childhood diseases including influenza-like illness, otitis media, upper respiratory tract infection, otitis externa, gastroenteritis and eczema. Otitis media adverse events in Study 1 were most frequent in the highest dose groups (86.4% in the 0.045-0.067-0.090 mg/kg/day group vs. 78.3% in the 0.045-0.067 mg/kg/day group vs. 69.6% in the 0.045 mg/kg/day group) suggesting a possible dose-response relationship. Of note, approximately 40-50% of these otitis media adverse events were designated as "serious" [see <u>7 WARNINGS AND PRECAUTIONS</u>, Congenital Disorders, Turner Syndrome].

No patients in either study developed clear-cut overt diabetes mellitus. However, in Study 1, impaired fasting glucose at Month 48 was more frequent in patients in the 0.045-0.067 mg/kg/day group (n=4/18) compared with the 0.045 mg/kg/day group (n=1/20). Transient episodes of fasting blood sugars between 5.6 and 7.0 mmol/L (100 and 126 mg/dL), and, on occasion, exceeding 7.0 mmol/L also occurred more often with larger doses of Norditropin[®] in both studies [see <u>8.4 Abnormal Laboratory Findings: Hematologic, Clinical Chemistry and Other Quantitative Data and 7 WARNINGS AND PRECAUTIONS</u>, Endocrine and Metabolism].

Three patients withdrew from the 2 high dose groups in Study 1 because of concern about excessive growth of hands or feet. In addition, in Study 1, exacerbation of pre-existing scoliosis was designated a serious adverse reaction in two patients in the 0.045 mg/kg/day group [see <u>7</u> <u>WARNINGS AND PRECAUTIONS</u>, Congenital Disorders, Turner Syndrome].

Clinical Trials in Children with Noonan Syndrome

The safety population in Noonan syndrome consisted of a single clinical trial in 51 children with short stature, conducted in Japan. A listing of Adverse Drug Reactions is provided in Table 4.

Table 4Summary of Adverse Drug Reactions (Possibly or Probably Related)
Occurring at a Frequency of ≥ 1% in Noonan Syndrome

	Study 1			
	0.033 mg/kg/day		0.066 mg/kg/day	
	N (%)	E	N (%)	Е
Number of Subjects	25		26	
Number of Subjects Adverse Reactions	8 (32.0)	14	11 (42.3)	12
Metabolism and nutrition disorders	0 (32.0)	-	4 (15.4)	4
Hyperinsulinemia	-	-	2 (7.7)	2
Glucose tolerance impaired			1 (3.8)	1
Insulin resistance		-	1 (3.8)	1
Musculoskeletal and connective tissue disorders	1 (4.0)	1	3 (11.5)	3
Arthralgia	-	-	1 (3.8)	1
Bone development abnormal	_	-	-	
Polymyositis	_	-	1 (3.8)	1
Scoliosis	-	-	1 (3.8)	1
Sever's disease	1 (4.0)	1	-	-
Respiratory, thoracic and mediastinal disorders	3 (12.0)	3	1 (3.8)	1
Asthma	-	-	1 (3.8)	1
Nasal polyps	1 (4.0)	1	-	-
Rhinorrhea	1 (4.0)	1	_	-
Tonsillar hypertrophy	1 (4.0)	1	-	-
Skin and subcutaneous tissue disorders	2 (8.0)	2	1 (3.8)	1
Eczema	2 (0.0)	2	1 (3.8)	1
Hemorrhage subcutaneous	1 (4.0)	- 1	1 (3.6)	-
Urticaria	1 (4.0)	1		_
				-
General disorders and administration site conditions	1 (4.0)	2	1 (3.8)	1
Administration site bruise	-	-	1 (3.8)	1
Chest pain	1 (4.0)	1	-	-
Injection site pruritus	-	-	-	-
Edema peripheral	1 (4.0)	1	-	-
Congenital, familial and genetic disorders	1 (4.0)	1	-	-
Congenital nevus	1 (4.0)	1	-	-
Endocrine disorders	1 (4.0)	1	-	-
Autoimmune thyroiditis	1 (4.0)	1	-	-
Infections and infestations	1 (4.0)	2	-	-
Skin infection	1 (4.0)	2	-	-
Upper respiratory tract infection	-	-	-	-
Nervous system disorders	1 (4.0)	1	-	-
Headache	1 (4.0)	1	-	-
Renal and urinary disorders	-	-	1 (3.8)	1
Proteinuria	-	-	1 (3.8)	1
Psychiatric disorders	-	-	-	-
Depression	-	-	-	-
Panic reaction	-	-	-	-
Self-injurious ideation	-	-	-	-
Reproductive system and breast disorders	-	-	1 (3.8)	1
Breast enlargement	-	-	1 (3.8)	1
Vascular disorders	1 (4.0)	1	-	-
Superficial vein prominence	1 (4.0)	1	-	-

N = Number of subjects with adverse drug reactions; % = Frequency of subjects with adverse drug reactions; E = Number of adverse drug reactions

Study 1

The proportion of children with adverse events were similar between both dose groups. The

most common adverse events were signs and symptoms generally observed in children including general infections, respiratory tract infections, otitis media, eczema and pyrexia. The majority of the adverse events were non-serious, mild or moderate in severity and assessed as unlikely related to trial product. The most common adverse drug reaction (possibly or probably related) was hyperinsulinemia (7.7%) which was in the 0.066 mg/kg/day group (Table 4).

8.4 Abnormal Laboratory Findings: Hematologic, Clinical Chemistry and Other Quantitative Data

GHD and SGA

No clinically relevant changes were observed in glucose metabolism (HbA_{1c}, fasting glucose and insulin) during two years of Norditropin[®] treatment. The changes to baseline were minor for all treatment groups. There were no major differences between dose groups. There were no trends for development of diabetes and no cases of diabetes were reported.

IGF-I levels normalised during the 2-years of Norditropin[®] treatment. IGF-I SDS was at the lower border or below the reference population at baseline in both trials. Norditropin[®] treatment led to clear initial increases in IGF-I SDS within the reference range (-2 to 2). The new higher levels were maintained hereafter. The increases in IGF-I SDS were dose dependent, with the greater increases on the higher dose levels.

Turner Syndrome

In the two clinical studies, glucose metabolism was monitored and showed increased insulin AUC values during Norditropin[®] therapy. Although the average trend in insulin secretion probably reflects known GH antagonism of insulin action, most subjects maintained a compensatory response of insulin secretion that maintained glucose AUC levels within the normal range. There was no significant change in mean HbA_{1c} values overall, or by treatment group [see <u>Clinical Trials in Children with Turner Syndrome (TS)</u> and <u>7 WARNINGS AND</u> <u>PRECAUTIONS</u>, Endocrine and Metabolism].

Noonan Syndrome

In the clinical study, no clinically relevant changes in glucose metabolism were observed (mean HbA1c and glucose profiles).

In Study 1, increases in mean IGF-I and IGF-I SDS were observed during the treatment period, with greater increase in 0.066 mg/kg/day compared to 0.033 mg/kg/day. Estimated mean IGF-I SDS values were within the normal range in both groups after 208 weeks of treatment.

8.5 Post-Market Adverse Reactions

Because these reactions were reported voluntarily from a population of uncertain size, it is not possible to reliably estimate their frequency or establish a causal relationship to drug exposure.

Adverse events that have been observed during the post-marketing period are similar to those seen in clinical trials with Norditropin[®]. In addition to the above mentioned adverse drug reactions, those presented below have been spontaneously reported and are by an overall judgement considered possibly related to Norditropin[®] treatment.

Blood Disorders

Leukemia has been reported in a small number of GH deficient children treated with somatropin, somatrem (methionylated rhGH) and GH of pituitary origin. It is uncertain whether these cases

of leukemia are related to GH therapy, the pathology of GHD itself, or other associated treatments such as radiation therapy. On the basis of current evidence, experts have not been able to conclude that GH therapy per se was responsible for these cases of leukemia. The risk for children with GHD, if any, remains to be established.

Ear Disorders: Otitis media

Endocrine Disorders: Hypothyroidism; decrease in serum thyroxin (T4) levels.

Very rare cases of decrease in serum thyroxin levels have been reported during treatment with Norditropin[®] [see <u>7 WARNINGS AND PRECAUTIONS</u>, Endocrine and Metabolism]. Increase in blood alkaline phosphatase level may be seen during the treatment with Norditropin[®].

<u>Immune System Disorders</u>: Generalized hypersensitivity reactions (e.g. anaphylactic reactions) have been reported in rare cases (less than 1 in 1000).

Formation of antibodies directed against somatropin has been rarely observed during Norditropin[®] therapy. The titres and binding capacities of these antibodies have been very low and have not interfered with the growth response to Norditropin[®] administration.

Investigations: Increase in blood alkaline phosphatase level.

Metabolism Disorders: Hyperglycemia.

<u>Musculoskeletal and Connective Tissue Disorders</u>: Slipped capital femoral epiphysis; Legg-Calvé-Perthes disease.

Nervous System Disorders: Benign intracranial hypertension.

<u>Other</u>: The following additional adverse reactions have been observed during the appropriate use of somatropin: headaches, gynecomastia, pancreatitis, and increase in size or number of cutaneous nevi.

9 DRUG INTERACTIONS

9.2 Drug Interactions Overview

Concomitant treatment with glucocorticoids inhibits the growth promoting effects of somatropin containing products. Patients with ACTH deficiency should have their glucocorticoid replacement therapy carefully adjusted to avoid any inhibitory effect on somatropin. If glucocorticoid replacement therapy is required, glucocorticoid dosage and compliance should be monitored carefully to avoid either adrenal insufficiency or inhibition of growth promoting effects.

In patients treated with somatropin, previously undiagnosed secondary hypoadrenalism may be unmasked requiring glucocorticoid replacement therapy. In addition, patients treated with glucocorticoid replacement therapy for previously diagnosed hypoadrenalism may require an increase in their maintenance or stress doses. Growth hormone therapy may increase CYP450 and CYP3A4 mediated antipyrine clearance in man. Limited published data in growth hormone deficient adults, suggests that somatropin administration may increase the clearance of compounds known to be metabolized by cytochrome P450 isoenzymes. The clearance of compounds metabolized by cytochrome P450 3A4 (e.g., corticosteroids, sex steroids, anticonvulsants, cyclosporine) may be especially increased resulting in lower plasma levels of these compounds. The clinical significance of this is unknown.

Careful monitoring is advisable when somatropin is administered in combination with other drugs known to be metabolized by CYP450 liver enzymes. However, formal drug interaction studies have not been conducted.

In insulin treated patients, adjustment of insulin dose may be needed after initiation of somatropin treatment [see <u>7 WARNINGS AND PRECAUTIONS</u>].

9.4 Drug-Drug Interactions

Proper Name	Effect	Clinical Comment
Cortisone acetate/ PrednisoneInhibition of 11ß- Hydroxysteroid		May require an increase in the maintenance or stress doses of glucocorticoid;
	Dehydrogenase Type 1 (11ßHSD-1)	Conversion of cortisone acetate and prednisone to their biologically active metabolites is dependent on the activity of the 11β HSD-1 enzyme.
Glucocorticoid therapy	Attenuate the growth promoting effects of somatropin	In children with concomitant GH and glucocorticoid deficiency careful monitoring both treatments to avoid hypoadrenalism and an inhibitory effect on growth.
Oral estrogen	Reduce efficacy of somatropin	Women on oral estrogen replacement may require a larger dose of somatropin to achieve the defined treatment goal.
Insulin and/or Oral Hypoglycemic Agents	May decrease effectiveness of insulin and/or hypoglycemic agents	Dose of insulin and/or oral agent may require adjustment when somatropin therapy is initiated.

Table 5 Established or Potential Drug-Drug Interactions

9.5 Drug-Food Interactions

Interactions with food have not been established.

9.6 Drug-Herb Interactions

Interactions with herbal products have not been established.

9.7 Drug-Laboratory Test Interactions

Interactions with laboratory tests have not been established.

10 ACTION AND CLINICAL PHARMACOLOGY

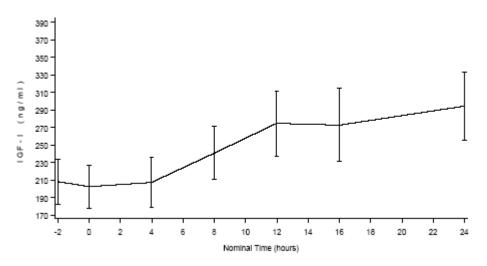
10.1 Mechanism of Action

Somatropin (as well as endogenous GH) binds to a dimeric GH receptor in the cell membrane of target cells resulting in intracellular signal transduction and a host of pharmacodynamic effects. Some of these pharmacodynamic effects are primarily mediated by IGF-I produced in the liver and also locally (e.g., skeletal growth, protein synthesis), while others are primarily a consequence of the direct effects of somatropin (e.g., lipolysis).

10.2 Pharmacodynamics

Somatropin exerts most of its actions through insulin-like growth factor I (IGF-I), which is produced in tissues throughout the body, but predominantly by the liver. More than 90% of IGF-I is bound to binding proteins (IGFBP's) of which IGFBP-3 is the most important. As such, the pharmacodynamics of Norditropin[®] (somatropin injection) was primarily evaluated on the basis of IGF-I and IGFBP-3 responses.

IGF-I levels were measured in healthy subjects following a single s.c. dose (0.085 mg/kg) of Norditropin[®]. The mean IGF-I concentration-time profile is presented in Figure 1. Generally, IGF-I levels increased over time following administration of the compound. The IGF-I profiles were typically sigmoidal.



Profile presented for formulation 'Norditropin® 5 mg/1.5 mL' (Dose: 0.085 mg/kg.)

Figure 1 Mean IGF-I Profiles Following Single S.C. Dose of Norditropin[®] in Healthy Subjects

IGF-I and IGFBP-3 response was also investigated. Following single dose i.v. Norditropin[®] infusion in healthy subjects (0.0009-0.009 mg/kg), serum IGF-I levels showed a small but statistically significant increase from the baseline. High maximal rate of IGF-I secretion (E_{max}: 241 ng/mL) and low GH concentration at which half-maximal IGF-I secretion occurs (EC₅₀: 1.9 ng/mL) indicated a high impact of hGH levels on IGF-I production rate. IGF-I levels and maximal IGF-I production rate were positively correlated to IGFBP-3 concentration.

Tissue Growth

The primary and most intensively studied action of somatropin is the stimulation of linear growth. This effect is demonstrated in children with GHD.

Skeletal Growth

The measurable increase in bone length after administration of somatropin results from its effect on the cartilaginous growth areas of long bones. Studies *in vitro* have shown that the incorporation of sulfate into proteoglycans is not due to a direct effect of somatropin, but rather is mediated by the somatomedins or insulin-like growth factors (IGFs). The somatomedins, among them IGF-I, are polypeptide hormones which are synthesized in the liver, kidney, and various other tissues. IGF-I levels are low in the serum of hypopituitary dwarfs and hypophysectomized humans or animals, and increase after treatment with somatropin.

Cell Growth

It has been shown that the total number of skeletal muscle cells is markedly decreased in children with short stature lacking endogenous GH compared with normal children, and that treatment with somatropin results in an increase in both the number and size of muscle cells.

Organ Growth

Somatropin influences the size of internal organs, and it also increases red cell mass.

Protein Metabolism

Linear growth is facilitated in part by increased cellular protein synthesis. This synthesis and growth are reflected by nitrogen retention which can be quantitated by observing the decline in urinary nitrogen excretion and blood urea nitrogen following the initiation of somatropin therapy.

Carbohydrate Metabolism

Hypopituitary children sometimes experience fasting hypoglycemia that may be improved by treatment with somatropin. In healthy subjects, large doses of somatropin may impair glucose tolerance. Although the precise mechanism of the diabetogenic effect of somatropin is not known, it is attributed to blocking the action of insulin rather than blocking insulin secretion. Insulin levels in serum actually increase as somatropin levels increase. Administration of human growth hormone to normal adults and patients with growth hormone deficiency results in increases in mean serum fasting and postprandial insulin levels, although mean values remain in the normal range. In addition, mean fasting and postprandial glucose and hemoglobin A1C levels remain in the normal range.

Lipid Metabolism

Somatropin stimulates intracellular lipolysis, and administration of somatropin leads to an increase in plasma free fatty acids and triglycerides. Untreated GHD is associated with increased body fat stores, including increased abdominal visceral and subcutaneous adipose tissue. Treatment of growth hormone deficient patients with somatropin results in a general reduction of fat stores, and decreased serum levels of low density lipoprotein (LDL) cholesterol.

Mineral Metabolism

Administration of somatropin results in an increase in total body potassium and phosphorus and to a lesser extent sodium. This retention is thought to be the result of cell growth. Serum levels of phosphate increase in children with GHD after somatropin therapy due to metabolic activity associated with bone growth. Serum calcium levels are not altered. Although calcium excretion in the urine is increased, there is a simultaneous increase in calcium absorption from the intestine. Negative calcium balance, however, may occasionally occur during somatropin treatment.

Connective Tissue Metabolism

Somatropin stimulates the synthesis of chondroitin sulfate and collagen, and increases the urinary excretion of hydroxyproline.

10.3 Pharmacokinetics

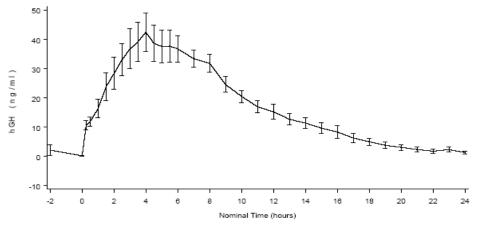
Absorption and Plasma Concentrations

Subcutaneous (s.c.) administered Norditropin[®] exhibits "flip-flop" kinetics. That is, since the absorption process is slow relative to the elimination process, the terminal half-life after s.c. administration is related to the absorption rate.

A single s.c. injection of Norditropin[®] (2.5 mg/m² (0.085 mg/kg)) to healthy subjects (with endogenous somatropin suppressed by continuous infusion of somatostatin) resulted in a maximal concentration of human growth hormone of 42-46 ng/mL. The area under the drug concentration-time curve from time zero to 24 hours was 397-408 ng/mL. The mean plasma concentration-time profile following a single s.c. dose of Norditropin[®] is shown in Figure 2.

A single s.c. injection of Norditropin[®] 5 mg (0.054-0.082 mg/kg) to 23 healthy subjects resulted in a maximal concentration of human growth hormone of 39-43 ng/mL. The area under the drug concentration-time curve from time zero to 24 hours was approximately 396-433 ng/mL.

Following a single s.c injection at dose levels ranging from 0.05 to 0.1 mg/kg, the time to reach maximum serum concentration (t_{max}) was 4 to 6 hours.



Profile presented for formulation 'Norditropin® 5 mg/1.5 mL' (Dose: 0.085 mg/kg.)

Figure 2 Mean hGH Profiles Following Single S.C. Dose of Norditropin[®] in Healthy Subjects

Distribution

The distribution following single i.v. doses (0.0009-0.009 mg/kg) of Norditropin[®] was investigated in healthy subjects. The volume of distribution (V) was 0.063 L/kg, which is approximately equal to the amount of blood in the human body, indicating that Norditropin[®] was mainly distributed in the blood.

Elimination

The terminal half-life ($t_{\frac{1}{2}}$) and clearance (CL) following single i.v. doses (0.0009-0.009 mg/kg) of Norditropin[®] in healthy subjects was investigated. Clearance at a low dose (CL₀) and maximal dose (CL_{max}) of Norditropin[®] were 3.9 and 1.2 mL/min/kg, respectively, showing that CL decreased with increasing Norditropin[®] doses. The $t_{\frac{1}{2}}$ was 13 and 21 minutes, respectively, estimated by two different models.

The $t_{\frac{1}{2}}$ following a single i.v. dose (0.05 mg/kg) in healthy subjects was estimated to 39 minutes.

The $t_{\frac{1}{2}}$ following a single s.c. dose of Norditropin[®] in healthy subjects was calculated. The $t_{\frac{1}{2}}$ following a single s.c. dose was 2.5 to 4.2 h. The substantially longer half-life with s.c. compared to i.v. administration reflects the so-called "flip-flop" kinetics of s.c. administered Norditropin[®]. That is, since the absorption process is slow relative to the elimination process, the terminal half-life after s.c. administration is related to the absorption rate.

Special Populations and Conditions

Pediatrics: No information is available concerning Norditropin[®] for this population.

Gender: Differences in PK response between genders were investigated in a clinical trial. There were no significant differences between males or females for the parameters AUC_{0-t} , $AUC_{0-\infty}$, C_{max} , t_{max} or $t_{1/2}$ for hGH.

Race: A study was conducted to evaluate the PK of Norditropin[®] in healthy Japanese subjects as compared to Caucasian subjects. A single dose (0.055–0.096 mg/kg) of Norditropin[®] was administered to each subject. Both the Japanese and Caucasian subjects appeared to be comparable with respect to AUC_{0-24h} and C_{max}, as well as T_{max} and the half-life. No interaction between ethnic groups, dose or BMI was observed. The maximum hGH concentration was measured 4 to 6 hours after the time of the Norditropin[®] injection and approached zero at 24 hours. The mean t¹/₂ was 3.6 and 3.2 hours for Japanese and Caucasian subjects, respectively.

11 STORAGE, STABILITY AND DISPOSAL

Unused Norditropin[®] FlexPro[™] and Norditropin NordiFlex[®] pre-filled pens must be stored in a refrigerator at 2-8°C. Do not freeze or store close to any cooling element in the refrigerator. Avoid direct light.

After the initial injection, Norditropin[®] FlexPro[™] and Norditropin NordiFlex[®] pre-filled pens may be **EITHER** stored in the refrigerator (2-8°C) and used within 4 weeks **OR** stored for up to 3 weeks at not more than 25°C. Do not freeze or store close to any cooling element in the refrigerator. Discard unused portion.

Norditropin [®] FlexPro [™]	Before Use	In-Use (After 1 st Injection)		
Norditropin NordiFlex®	Storage Requirement	Storage Option 1 (Refrigeration)	Storage Option 2 (Room Temperature)	
5 mg/1.5 mL	2-8 ⁰C	2-8 ⁰C	Lin to 25%	
10 mg/1.5 mL	Until expiry date	4 weeks	Up to 25ºC 3 weeks	
15 mg/1.5 mL		4 WEEKS	3 weeks	

Table 6Storage Options

12 SPECIAL HANDLING INSTRUCTIONS

Norditropin[®] FlexPro[™] and Norditropin NordiFlex[®] should not be shaken vigorously at any time.

PART II: SCIENTIFIC INFORMATION

13 PHARMACEUTICAL INFORMATION

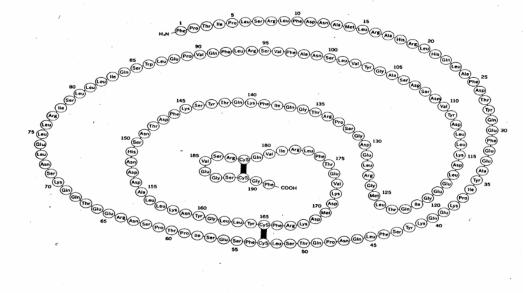
Drug Substance

Proper name: Norditropin®

Chemical name: somatropin

Molecular formula and molecular mass: $C_{990}H_{1528}N_{262}O_{300}S_7$ (22,125 Da)

Structural formula:



Physicochemical properties: Somatropin, produced by recombinant DNA methods, is a white, or almost white, powder. It dissolves readily in water or isotonic solutions.

Product Characteristics

Somatropin is a polypeptide hormone consisting of 191 amino acid residues and its structure is identical to that of growth hormone extracted from human pituitary glands. Somatropin is a four-helical bundle protein with an up-up down-down topology. The structure contains two disulfide bridges, Cys53-Cys165 and Cys182-CyS189.

14 CLINICAL TRIALS

14.1 Clinical Trials by Indication

Clinical Trials in Pediatric Growth Hormone Deficiency (GHD)

Trial Design and Study Demographics

Table 7 Summary of Patient Demographics for Clinical Trials in GHD

Study #	Trial design	Dosage, route of administration and duration	Study subjects (n=number)	Mean age (Range)	Sex
Study 1	Randomised, multi- centre, three arm	Three dose levels (0.025, 0.05 and 0.1 mg/kg/day)	97	7.5 (2.7)	68% boys and 32%
	dose response	Subcutaneous injection			girls
		Study duration: 2 years			
Study 2	Randomised, multi- centre, three arm	IGF-I based: IGF-SDS of either	53	7.0 (2.3)	75% boys and 25%
	dose-response	a) [-0.5 to +0.5] or			girls
		b) [+1.5 to +2.5]			
		Conventional Dose: 0.04 mg/kg/day			
		Subcutaneous injection			
		Study duration: 2 years			

Study Results (GHD)

Study 1

The primary objective of this study was to evaluate and compare the safety and growth velocity effectiveness of graded Norditropin[®] dose levels after administration to growth hormone deficient children for two years. A secondary objective of this study was to determine the safety and effectiveness of chronic Norditropin[®] administration in patients until they reach adult height. Efficacy endpoints included: growth velocity, sitting height, bone age, BMI and weight, and growth factor panel (i.e., IGF-1, IGF-2, and IGFBP-3).

In this study, 97 short children with GHD were randomised (0.025 mg/kg: 31 children; 0.05 mg/kg: 35 children; 0.10 kg/mg: 31 children). A total of 86 children completed 2-years of the trial (0.025 mg/kg: 27 children; 0.05 mg/kg: 32 children; 0.10 kg/mg: 27 children). Up to 2 years results are presented. Mean age was 7.5 (2.7) years. More boys than girls were evaluated (68% boys and 32% girls). The children were naïve to GH therapy.

The mean baseline HSDS were -3.3, -3.1 and -2.9 in the 0.025, 0.050 and 0.10 mg/kg/day groups, respectively. The estimated mean HSDS after Norditropin[®] treatment were -2.39, -1.65 and -1.49 in the three dose groups, respectively. The majority of the children thus achieved a height within normal range. The estimated mean gains in HSDS over the 2-year periods were 0.81, 1.57 and 1.73 in the three dose groups, respectively. All gains in HSDS were statistically

significantly different from zero (both years). Statistically significant differences in estimated mean HSDS and change in HSDS were observed between the low and the high dose groups (0.025 versus 0.05 and 0.10 mg/kg/day). There was no statistically significant difference between the two higher dose groups (0.05 and 0.10 mg/kg/day).

Study 2

The primary objective of this study was to evaluate and compare treatment outcomes with Norditropin[®] in children with GHD who were treated by dose titration to achieve a serum IGF-I SDS of either [-0.5 to +0.5] or [+1.5 to +2.5]. A comparison group dosed according to body weight was included. Secondary objectives for this study included: an assessment of the relationship between the administered GH dose and resultant serum IGF-I concentration; evaluation of potential gender specific differences in dose response; determination of the effect of GH dosing protocols on bone age development. The primary efficacy endpoint was the change from baseline in height SDS. The secondary endpoints included IGF-I, IGFBP3, free IGF-I, and bone age.

In Study 2, 53 children with short stature and documented GHD were randomised. The children in the IGF-I based dosing arms were treated to achieve an IGF-SDS of either [-0.5 to +0.5] (referred to as the RRC1 group) or an IGF-SDS of [+1.5 to +2.5] (referred to as the RRC2 group). The children in the conventional arm were dosed with 0.04 mg/kg/day. A total of 49 children with GHD completed the 2-year trial. Up to 2 years results are presented. Mean age was 7.0 (2.3) years. More boys than girls were included (40 boys and 13 girls). The children were naïve to GH therapy.

At the end of trial, HSDS increased as compared to baseline in all three treatment groups. The RCC2 group had the greatest increase in HSDS. The mean baseline HSDS were -2.6, -2.7 and -2.5 in the conventional, RCC1 and RCC2 groups, respectively. The estimated mean HSDS after Norditropin[®] treatment were -1.48, -1.23 and -0.77 in the conventional, RCC1 and RCC2 groups, respectively. The majority of the children thus achieved a height within normal range. The estimated mean gains in HSDS over the 2-year periods were 1.15, 1.39 and 1.85 in the conventional, RCC1 and RCC2 groups, respectively. All gains in HSDS were statistically significantly different from zero (both years). Statistically significant differences in estimated mean HSDS and change in HSDS were observed between the RCC1 and RCC2 dose groups and between the conventional group and the RCC2 dose group. There was no statistically significant difference between the conventional group and the RCC1 group.

Clinical Trials in Children Short for Gestational Age (SGA)

Trial Design and Study Demographics

Study #	Trial design	Dosage, route of administration and duration	Study subjects (n=number)	Mean age (Range)	Sex
Study 1	Multi-centre, double- blind, randomised, two-arm trial	40/33 or 80/67 μg/kg/day Up to 13 years Subcutaneous injection	53	7.1 (2.3)	28% girls and 72% boys
Study 2	Multi-centre, randomised, double- blind, parallel-group trial investigating efficacy and safety	33 or 67 μg/kg/day Up to 2 years Subcutaneous injection	98 randomised 84 included in efficacy analysis	5.3 (1.3)	39% girls and 61% boys

Table 8 Summary of Patient Demographics for Clinical Trials in SGA

Study Results (SGA)

Study 1

The primary objective of this trial was to assess the effect of GH therapy on linear growth (height, standardised height, height velocity and final height), bone maturation, and pubertal development in short children born SGA. Secondary objectives included assessment of the additional effects of GH therapy on glucose and lipid metabolism, blood pressure, and plasma IGF-I and IGF binding protein 3 (IGFBP-3).

The pivotal study included 53 (38 male, 15 female, 38 male) non-GHD Dutch children 3-11 years of age with short stature born SGA with no catch-up growth. No catch-up growth was defined as not obtaining a height of $\geq 3^{rd}$ percentile within the first 2 years of life or at a later stage. These prepubertal children needed to meet the following additional inclusion criteria: birth length, $<3^{rd}$ percentile for gestational age, and height velocity (cm/year) for chronological age $<50^{th}$ percentile. Exclusion criteria included chromosomal abnormalities, signs of a syndrome (except for Silver-Russell syndrome), serious/chronic co-morbid disease, malignancy, and previous rhGH therapy. Norditropin[®] was administered subcutaneously daily at bedtime at a dose of approximately 0.033 (Dose A) or 0.067 mg/kg/day (Dose B) for the entire treatment period. Final height was defined as a height velocity below 2 cm/year. Treatment with Norditropin[®] was continued to final height for up to 13 years. Mean duration of treatment was 9.5 years (boys) and 7.9 years 9 girls).

38 out of 53 children (72%) reached final height. Sixty-three percent (24 out of 38) of the children who reached final height were within the normal range of their healthy peers (Dutch national reference). For both doses combined, actual mean final height was 171 (SD 6.1) cm in boys and 159 (SD 4.3) cm in girls.

As seen in Table 9, for boys and girls combined, both mean final height SDS (0.033 mg/kg/day, -1.8 vs. 0.067 mg/kg/day, -1.3), and increase in height SDS from baseline to final height, (0.033 mg/kg/day, 1.4 vs. 0.067 mg/kg/day, 1.8), were significantly greater after treatment with 0.067 mg/kg/day (0.067 mg/kg/day). A similar dose response was observed for the increase in height SDS from baseline to Year 2 (Table 9).

Overall mean height velocity at baseline was 5.4 cm/y (SD 1.2; n=29). Height velocity was greatest during the first year of Nortidropin treatment and was significantly greater after treatment with 0.067 mg/kg/day (mean 11.1 cm/y [SD 1.9; n=19]) compared with 0.033 mg/kg/day (mean 9.7 cm/y [SD 1.3; n=10]).

Table 9Results for Final Height SDS and Change from Baseline to Final Height in
Height SDS Using National Standard After Long-Term Treatment of SGA
Children with Norditropin®

		Raw Mean ± SD (N)				
	Dose A	Dose B	Mean			
	0.033 mg/kg/day	0.067 mg/kg/day				
Baseline Height SDS	-3.2 ± 0.7 (26)	-3.2 ± 0.7 (27)	-3.2 ± 0.7 (53)			

Adjusted least-squares mean ± standard error (N) and [95% confidence intervals]

Height SDS: Change from Baseline at Year 2 ²	1.4 ± 0.1 (26) [1.1, 1.6]	1.8 ± 0.1 (26) [1.5, 2.0]	Treatment Diff = 0.4 [0.2, 0.7]
			p-value = 0.002
Height SDS: Change from Baseline at Final Height ¹	1.4 ± 0.2 (19) [0.9, 1.8]	1.8 ± 0.2 (19) [1.4, 2.2]	Treatment Diff = 0.5 [0.0, 0.9]
Final Height SDS ¹	-1.8 ± 0.2 (19) [-2.2, -1.4]	-1.3 ± 0.2 (19) [-1.7, -0.9]	p-value = 0.045
Final Height SDS > -2	13/19 (68%)	11/19 (58%)	24/38 (63%)

SDS: Standard deviation score.

¹Adjusted (least-squares) means based on an ANCOVA model including terms for treatment, gender, age at baseline, bone age at baseline, height SDS at baseline, duration of treatment, peak GH after stimulation and baseline IGF-1.

² Adjusted (least-squares) means based on an ANCOVA model including terms for treatment, gender, age at baseline, height SDS at baseline, and pubertal status.

Study 2

The primary objective of this trial was to evaluate the efficacy of the two dose levels of Norditropin[®] (0.033 mg/kg/day and 0.067 mg/kg/day) compared with untreated controls (one year) as assessed by change in HSDS from baseline to Year 1 (52-week) treatment in short children born SGA. A secondary objective was to compare the efficacy of the two dose levels as assessed by the change in HSDS after 2 years of treatment.

In this study, eighty-four (84) randomised prepubertal non-GHD, Japanese children (age 3-8) with short stature born SGA with no catch-up growth were treated for 2-years with 0.033 or 0.067 mg/kg/day of Norditropin[®] subcutaneously daily at bedtime or received no treatment for 1 year. Additional inclusion criteria included birth length and weight SDS \leq -2 or < 10th percentile for gestational age, height SDS for chronological age \leq -2 and height velocity SDS for chronological age < 0 within one year prior to Visit 1. Exclusion criteria included diabetes mellitus, history or presence of active malignancy, and serious co-morbid conditions.

As seen in Table 10, for boys and girls combined, there was a dose-dependent increase in height SDS at year 1 and year 2. The increase in height SDS from baseline to Year 2 was significantly greater after treatment with 0.067 mg/kg/day (0.8 with 0.033 mg/kg/day versus 1.4 with 0.067 mg/kg/day). In addition, the increase in height SDS at Year 1 was significantly greater in both active treatment groups compared to the untreated control group.

Table 10Results for Change from Baseline in Height SDS at Year 1 and Year 2 Using
National Standard After Short-Term Treatment of SGA Children with
Norditropin®

	Raw Mean ± SD (N)						
	No Treatment	0.033 mg/kg/day	0.067 mg/kg/day	Mean			
Height SDS: Baseline	-2.9 ± 0.5 (15)	-3.0 ± 0.6 (35)	-2.9 ± 0.7 (34)	-2.9 ± 0.6 (84)			
Height SDS: Year 1	-2.8 ± 0.5 (15)	-2.4 ± 0.6 (33)	-2.0 ± 0.8 (34)	-2.3 ± 0.7 (82)			
Height SDS: Year 2	NA	-2.2 ± 0.7 (33)	-1.4 ± 0.7 (32)	-1.8 ± 0.8 (65)			
Adjusted least-squ	iares mean ± star	ndard error (N) ar	nd [95% confiden	ce intervals]			
Height SDS: Change from Baseline at Year 1 ¹	0.1 ± 0.1 (15) [-0.1, 0.2]	0.6 ± 0.1 (33) [0.5, 0.7]	0.9 ± 0.1 (34) [0.8, 1.0]				
	0.033 vs. No Treatment: Treatment Diff = 0.5, [0.3, 0.7], p < 0.0001 0.067 vs. No Treatment: Treatment Diff = 0.8, [0.6, 1.0], p < 0.0001 0.067 vs. 0.033: Treatment Diff = 0.3, [0.2, 0.5], p-value < 0.0001						
Height SDS: Change from Baseline at Year 2 ¹	NA	0.8 ± 0.1 (33) [0.7, 0.9]	1.4 ± 0.1 (32) [1.3, 1.6]				
	0.067 vs. 0.0	33: Treatment Dif	f = 0.6, [0.5, 0.8],	p-value < 0.0001			

SDS: Standard deviation score.

¹Adjusted (least-squares) means based on an ANCOVA model including terms for treatment, gender, age at baseline, and height SDS at baseline. All children remained prepubertal during the study.

Clinical Trials in Children with Turner Syndrome (TS)

Trial Design and Study Demographics

Study #	Trial design	Dosage, route of administration and duration	Study subjects (n=number)	Mean age	Gender
Study 1	Prospective, randomised, parallel-group, 3-arm, open-label trial. After 4 years of Norditropin [®] therapy subjects received 17β -estradiol (5 to 10 µg/kg/day) in cases where there was no clinical sign of spontaneous puberty at age 12.	Dose A 0.045 mg/kg/day to FH. Dose B 0.045 mg/kg/day, 1st year. 0.067 mg/kg/day to FH. Dose C 0.045 mg/kg/day, 1st year. 0.067 mg/kg/day, 2nd year 0.090 mg/kg/day, to FH.	23 25 23	6.5	Girls
		Subcutaneous injection Treatment duration was to FH (up to 13 years)			
Study 2	Prospective, randomised, parallel-group, 2-arm, open-label, comparative trial. All received ethinyl estradiol (0.05 µg/kg/day for the first 2 years, then 0.1 µg/kg/day until FH). Subjects also received oral dydrogesterone 5 to 10 mg/day (first 14 days of the month) from 2 years	Dose A 0.067 mg/kg/day at evening Dose B 0.067 mg/kg/day: 0.022 mg morning and 0.045 mg evening Subcutaneous injection	9 10	13.6	Girls
	onwards.	Treatment duration was to FH (up to 57 months)			

Table 11 Summary of Patient Demographics for Clinical Trials in Turner Syndrome

FH = Final Height

[#] For Study 1, 68 of 71 randomised patients were exposed to Norditropin[®]. Of the three patients that were randomised but never exposed: One subject emigrated and two subjects decided not to join the trial.

Study Results (Turner Syndrome)

Two randomised, parallel group, open label, multicenter studies were conducted in the Netherlands to evaluate the efficacy and safety of Norditropin[®] for the treatment of children with short stature associated with Turner syndrome. Patients were treated to final height in both studies [height velocity (HV) < 2 cm/year]. Changes in height were expressed as standard deviation scores (SDS) utilizing reference data for untreated Turner syndrome patients as well as the national Dutch population.

Study 1

In Study 1 (the primary study), 71 euthyroid Caucasian patients stratified based on age and baseline height SDS were randomised in a 1:1:1 ratio to three different Norditropin[®] treatment regimens, as indicated in Table 12. Patients also received estrogen therapy after age 12 and following four years of Norditropin[®] treatment if they did not have spontaneous puberty. For the 68 patients who were treated with Norditropin[®], at baseline, mean age was 6.5 years, mean height SDS (National standard) was -2.7, and mean HV during the previous year was 6.5 cm/year. The mean duration of treatment for these patients was 8.4 years. Forty-three patients completed the study and 46 patients were treated to final height. Twenty-five patients discontinued Norditropin[®] treatment, including 17 patients who stopped treatment due to satisfaction with achieved height. Since only two thirds of randomised patients were treated to final height, the results of this study should be interpreted with caution.

Table 12Final Height-Related Results of 46 Patients with Turner Syndrome Treated
to Final Height with Norditropin® in a Randomised, Dose Escalating Study
(n=71)

	Dose A 0.045 mg/kg/day	Dose B up to 0.067 mg/kg/day	Dose C up to 0.090 mg/kg/day				
	(n = 19)	(n = 15)	(n = 12)				
Baseline height (cm)	105 (12)	108 (12.7)	107 (11.7)				
Final height (cm)	157 (6.7)	163 (6.0)	163 (4.9)				
Number (%) of patients reaching normal height (height SDS >-2 using National standard)	10 (53%)	12 (80%)	10 (83%)				
Height SDS (Turner standard) ¹							
Final [95% CI]	1.7 [1.4, 2.0]	2.5 [2.1, 2.8]	2.5 [2.1, 2.9]				
Change from baseline [95% CI]	1.5 [1.2, 1.8]	2.2 [1.9, 2.5]	2.2 [1.9, 2.6]				
Height SDS (National standard) ¹							
Final [95% CI]	-1.9 [-2.2, -1.6]	-1.2 [-1.5, -0.9]	-1.2 [-1.6, -0.8]				
Change from baseline [95% CI]	0.7 [0.4, 1.0]	1.4 [1.1, 1.7]	1.4 [1.1, 1.8]				

Values are expressed as mean (SD) unless otherwise indicated. SDS: Standard deviation score.

¹Adjusted (least squares) means based on an ANCOVA model including terms for treatment, duration of treatment, age at baseline, bone age at baseline, height SDS at baseline, age at onset of puberty and mid-parental target height SDS

The mean changes from baseline to final height in height SDS (Turner standard) in Table 12 correspond to mean height gains of 9.4, 14.1 and 14.4 cm after treatment with Doses A, B and C, respectively. The mean changes from baseline to final height in height SDS (National standard) in Table 12 correspond to mean height gains of 4.5, 9.1 and 9.4 cm after treatment with Doses A, B and C, respectively. In each treatment group, peak HV was observed during treatment Year 1, and then gradually decreased each year; during Year 4, HV was less than the pre-treatment HV. However, between Year 2 and Year 6, a greater HV was observed in the two

dose escalation groups compared to the 0.045 mg/kg/day group.

Study 2

In Study 2 (a supportive study), 19 euthyroid Caucasian patients (with bone age \leq 13.9 years) were randomised to treatment with 0.067 mg/kg/day of Norditropin[®] as a single subcutaneous dose in the evening, or divided into two doses (1/3 morning and 2/3 evening). All subjects were treated with concomitant ethinyl estradiol. Overall, at baseline, mean age was 13.6 years, mean height SDS (National standard) was -3.5 and mean HV during the previous year was 4.3 cm/year. Patients were treated for a mean of 3.6 years. There was no difference between treatment groups for any linear growth variables. Data from all patients were pooled. Overall mean final height was 155 cm in the 17 children who attained final height. Mean height SDS changed from -3.5 at baseline to -2.4 at final height (National standard), and from 0.7 at baseline to 1.3 at final height (Turner standard).

Clinical Trials in Children with Noonan Syndrome (NS)

Trial Design and Study Demographics

Table 13 Summary of Patient Demographics for Clinical Trials in Noonan Syndrome

Study #	Trial design	Dosage, route of administration and duration	Study subjects (n=number)	Mean age	Gender
Study 1	Multi-centre, randomised, parallel-group double- blind phase 3 trial investigating efficacy and safety	0.033 mg/kg/day 0.066 mg/kg/day Subcutaneous injection Study duration: 104 weeks	25 26	6.3	19 girls and 32 boys

<u>Study 1</u>

Study 1 was a multicentre, randomised (1:1), parallel-group double-blind trial investigating the long-term efficacy and safety of 2 doses of Norditropin[®] (0.033 and 0.066 mg/kg/day) in Japanese children with short stature due to Noonan syndrome. The primary efficacy endpoint for this study was the difference in the change in height SDS from baseline assessed at week 104.Inclusion criteria included height SDS <-2. Exclusion criteria included diabetes mellitus and children who received the following medications 2 years prior to screening: thyroid hormone (except replacement therapy), anti-thyroid hormone, androgen, oestrogen, progesterone, anabolic steroid, adrenocortical steroid (treatment period \geq 13 weeks), derivative of gonadotropin releasing hormone and somatomedin C (IGF-I).

A total of 51 Japanese children aged 3 to < 11 years with short stature due to Noonan syndrome were randomized: 25 to receive Norditropin[®] 0.033 mg/kg/day and 26 to receive Norditropin[®] 0.066 mg/kg/day.

Table 14Final Height-Related Results of 51 Patients with Noonan Syndrome Treated
to with Norditropin®

	NN-220 0.033 mg/kg/day (n= 25)	NN-220 0.066 mg/kg/day (n= 26)
Mean (SD) height at baseline (cm)	100.27 (13.48)	97.66 (12.55)
Mean (SD) height at Week 104 (cm)	114.22 (13.00)	115.40 (12.45)
Mean (SD) height SDS at baseline	-3.24 (0.76)	-3.25 (0.71)
Estimated mean (SE) height SDS at Week 104*	-2.41 (0.09) [95% Cl: -2.59; -2.23]	-1.78 (0.09) [95% Cl: -1.95; -1.60]
Estimated mean (SE) change in height SDS (National) from baseline to 104 weeks of treatment*	0.84 (0.09) [95% Cl: 0.66; 1.02]	1.47 (0.09) [95% Cl: 1.29 ; 1.64]
Estimated mean difference of treatment at 104 weeks (NN-220 0.066 mg/kg/day - NN-220 0.033 mg/kg/day)*	0.63 [95% CI: 0.38; 0.8	

n: Number of subjects contributing to analysis, CI: Confidence interval, SD: Standard deviation, SE: Standard error of the mean.

*The response and change from baseline in the response after 104 weeks of treatment is analysed using an ANCOVA method with treatment as a fixed effect and baseline response as a covariate. Missing data is imputed using last observation carried forward.

The mean height velocity and height velocity SDS increased markedly from baseline during the first year of treatment with a greater increase with 0.066 mg/kg/day than with 0.033 mg/kg/day. The mean height velocity SDS was maintained above 0 in both groups after a two-year treatment and also after four years of treatment in the 0.066 mg/kg/day group. The height velocity SDS was greater with 0.066 mg/kg/day than with 0.033 mg/kg/day throughout the trial period.

16 NON-CLINICAL TOXICOLOGY

Single-Dose Toxicity

Intravenous (i.v.) and subcutaneous (s.c.) toxicity after a single dose of Norditropin[®] (somatropin) was assessed in four studies in mice, three studies in rats and one study in cynomolgus monkeys (see Table 15). The highest dose applied in both rats and mice was 56 mg/kg (185 IU/kg). The doses were well tolerated and resulted only in exaggerated pharmacological effects. A dose of 33 mg/kg (100 IU/kg) administered s.c. to cynomolgus monkeys was tolerated without any signs of toxicity.

Repeat-Dose Toxicity

Repeat s.c. dose toxicity studies were performed for 14 days up to 90 days in rats, and for a 28 day period in cynomolgus monkeys (see Table 16). Doses were given up to 9 mg/kg (26.9 IU/kg) in rats and approximately 5 mg/kg (15 IU/kg) in monkeys. Two rat studies specifically compared the effects of degraded versus intact biosynthetic hGH in Norditropin[®] for 28 and 90 days to mimic the end of shelf-life conditions.

In rats, the most prominent effects were increased body weight gain, increased organ weights and mammary gland hyperplasia. In the longer-duration studies, effects on hematology (slight decreases in RBC and hemoglobin) and slight effects on clinical chemistry (liver enzymes) were observed. However, all hematological and clinical chemistry values were not considered toxicologically significant and there were no accompanying histopathological changes.

There was no difference in the effects observed after treatment with degraded biosynthetic hGH versus intact biosynthetic hGH.

In the 4-week monkey study, the only treatment-related finding was increased secretory activity of the mammary gland in females, which was observed both clinically and histopathologically. The observed effects in rats and monkeys were considered consistent with the pharmacological action of hGH. All repeat dose toxicity studies documented a low toxic potential for Norditropin[®].

Genotoxicity

A series of genotoxicity studies comprising Ames' test, mammalian gene mutation test and mouse micronucleus test all showed the drug to be devoid of mutagenic activity (see Table 17).

Carcinogenicity

Due to the endogenous nature of the drug and the use for replacement therapy, carcinogenicity studies were not performed.

Reproductive and Developmental Toxicity

Reproduction studies were performed in rats and comprise a two-generation study (fertility/embryo-fetal toxicity/developmental), an embryo-fetal toxicity study, and a pre-post-natal study (see Table 18). The reproduction studies confirmed the pharmacological effects on body weight and the increased activity of the reproductive organs. Findings included an increased number of implantations, increased number of corpora lutea and increased pup weight. None of the studies revealed any adverse effects of the drug on reproduction.

Local Tolerance

A study in rabbits addressed the potential local irritation after i.m. injection (see Table 19). A slightly more marked irritation than that caused by physiological saline was observed. No difference between the effects seen after degraded biosynthetic hGH versus intact biosynthetic hGH was observed. The local effects observed in the repeat dose studies in rats were considered within the expected range for proteins injected subcutaneously.

Table 15Single-Dose Toxicity Studies

Study Type	Species / Strain	Method of Admin.	Period of Dosing	Doses (mg/kg)	Gender and No. per Group	Observed Max Non-Lethal Dose (mg/kg)	Noteworthy Findings
Single-Dose Toxicity							
Acute toxicity in mice given forcedly degraded biosynthetic hGH by s.c. injection	Mice, NMRI	S.C.	Once	0, 56 mg/kg	Control group: 5M + 5F Treatment group: 10M + 10F	56 mg/kg	No clinical signs were observed, apart from one female lying flat on the abdomen for half an hour after the injection and hyperplasia of the uterine mucosa.
Acute toxicity in mice given biosynthetic hGH by s.c. injection	Mice, NMRI	S.C.	Once	0, 92 and 185 IU/kg (0, 28 and 56 mg/kg)	Control group: 5M + 5F Treatment groups: 10M + 10F	56 mg/kg (185 IU/kg)	No clinical signs were observed. Hyperplasia of the uterine mucosa was observed at both dose levels.
Liquid Norditropin [®] 10 mg, Forcedly Degraded – s.c. single dose toxicity in mice.	Mice, NMRI	S.C.	Once	0, 67 and 133 mg/kg	5M + 5F	133 mg/kg	No treatment-related findings.
Acute toxicity in mice given biosynthetic hGH byi.v. injection	Mice, NMRI	i.v.	Once	0, 92 and 185 IU/kg (0, 28 and 56 mg/kg)	Control group: 5M + 5F Treatment groups: 10M + 10F	56 mg/kg	No clinical signs were observed. Hyperplasia of the uterine mucosa was observed at both dose levels.
Acute toxicity in rats of biosynthetic hGH, I.	Rats, Wistar (Wist/Mo)	S.C.	Once	0, 50 and 100 IU/kg (0, 16.5 and 33 mg/kg)	Control group: 4M + 4F Treatment groups: 8M + 8F	100 IU/kg (33 mg/kg)	Increased body weight gain and food intake were observed at both dose levels, in males only.
Acute toxicity in rats of biosynthetic hGH, II.	Rats, Wistar (Wist/Mo)	S.C.	Once	0, 90 and 180 IU/kg (0, 30 and 60 mg/kg)	Control group: 5M + 5F Treatment groups: 10M + 10F	180 IU/kg (60 mg/kg)	Hyperplasia of the uterine mucosa was observed at 180 IU/kg.
Acute toxicity in rats given i.v. injection of biosynthetic hGH, III.	Rats, Wistar (Wist/Mo)	i.v.	Once	0, 92 and 185 IU/kg (0, 28 and 56 mg/kg)	Control group: 5M + 5F Treatment groups: 10M + 10F	56 mg/kg	Superficial fast respiration was observed in the highest dosage group immediately after the injection. Enlarged uterine lumen was observed in one female rat dosed with 28 mg/kg.
Single dose s.c. toxicity study in Cynomolgus monkeys	Cynomol. monkeys	S.C.	Once	0, 100 IU/kg (0, 33 mg/kg)	2 M + 2F	100 IU/kg (33 mg/kg)	No treatment-related findings.

Table 16 Repeat-Dose Toxicity Studies

Study Type	Species / Strain	Method of Admin.	Period of Dosing	Doses (mg/kg)	Gender and No. per Group	NOEL (mg/kg)
Repeat-Dose Toxicity						
Assessment of the toxicity	Rats, Wistar	S.C.	Daily for 14	0, 0.4, 2.6 and 19.2 IU/kg	6 males and 6 females	19.2 IU/kg
of biosynthetic hGH in rats after	(Wist/Mol)		days	(0, 0.1, 0.9 and 6 mg/kg)		(6 mg/kg)
s.c. injection for 14 days.				se in body weight gain, food intake	and food efficiency, 2.6 and 19.	2 IU/kg, females only;
	and mammary	gland hyperplas	sia, females only,	2.6 and 19.2 IU/kg bw/day.		
Assessment of the toxicity	Rats, Wistar	S.C.	Daily for 28	0.5, 3.6 and 26.9 IU/kg	Control group:	15 IU/kg
of biosynthetic hGH in rats after	(Wist/Mol)		days	(0.17, 0.72 and 9 mg/kg)	10M + 10F	(5 mg/kg)
subcutaneous administration for					Treatment groups:	
28 days					10M + 10F	
				se in body weight gain and food co		
				onding histopathological changes;	and glandular hyperplasia of th	e mammary gland in
	females and d	ecidual reaction	of the uterus at 2	and 15 IU/kg.		
Norditropin [®] Degraded versus	Rats, Wistar	S.C.	Daily for 28	0, 2.4 and 24 IU/kg	Control group:	24 IU/kg (8mg/kg)
nondegraded. 28 Day s.c. toxicity	(Wist/Mol)		days	(0, 0.8 and 8 mg/kg)	10M + 10F	
study in the rat				degraded and non-degraded	Treatment groups:	
					10M + 10F	
	Brief conclus	ion: Findings in	cluded increased	l body weight gain and food consur	nption, both sexes, all dose leve	els, increased organ
				histopathological changes, increas		
				ory activity of the mammary glands		
				ication of the vaginal/cervical epithe	elium seen in females at 8 mg/k	g/day. No difference
	between the e	ffects of degrade	ed and non-degra	ded Norditropin [®] was found.		

90-day s.c.	Rats, Wistar	S.C.	Daily for 90	0, 0.5, 3.3 and 25 IU/kg	Control group:	25 IU/kg				
toxicity in the rat	(Wist/Mol)		days	(0, 0.2, 1.2 and 8 mg/kg)	10M + 10F Treatment	(8 mg/kg)				
-			-		groups:					
					10M + 10F					
					(a further 10M + 10F					
					were included in the					
					control and the high					
					dose group as recovery					
	Dif				animals).					
				d body weight gain and increased fo						
				nd P for males at 3.3 and 25.0 IU/kg						
				thout corresponding histopathologic						
		hematopoiesis, both sexes, 25 IU/kg, at the end of treatment only, mammary gland hyperplasia, both sexes, 3.3 and 25 IU/kg, which was still observed at the end of the recovery period in the 25 IU/kg group, both sexes (3.3 IU/kg group was not examined); and								
				g, end of the treatment period only.						
		developed anti-dr			As expected when dosing a	a numan peptide to rats,				
Liquid Norditropin [®] 10 mg,	Rats, Wistar	s.c.	Daily for 90	0, 0.08, 0.8 and 8 mg/kg	Control group:	25 IU/kg				
degraded. Three month	(Wist/Mol)	0.0.	days	degraded and 8 mg/kg	10M + 10F	(8 mg/kg/day)				
s.c. toxicity study in the rat	(nondegraded	Treatment groups: 10M	(0,119,119,000)				
					+ 10F					
I	Brief conclus	ion: Effects of th	e degraded tes	t article were comparable to those of	of the non-degraded test artic	cle. Findings included an				
	increase in bo	dy weight gain ar	nd food intake, 8	.0 mg/kg, both sexes, an increase i	n various organ weights, 8.0) mg/kg, without				
	corresponding	histopathologica	I changes; mam	mary gland hyperplasia at 8.0 mg/k	g, both sexes; in addition, a	II females in the 8.0 mg/kg				
	group were no	ted to be in the s	ame stage of th	e estrous cycle (diestrous) - (only h	igh dose group animals wer	e examined).				
Biosynthetic hGH 4-week s.c.	Cynomolgus	S.C.	Daily for 28	0, 0.3 and 15 IU/kg	Control group:	15 IU/kg				
toxicity study in cynomolgus	monkeys		days	(0, 0.1 and 5 mg/kg)	4M + 4F	(5 mg/kg)				
monkey					Treatment groups:					
					4M + 4F					
		Brief conclusion: Lactation/secretory activity in the mammary glands was observed in high-dose females. Anti-hGH antibodies were								
	detected in 3/8	3 high-dose anima	als.							

Table 17Genotoxicity Studies

Study Type	Species / Strai gender	n/no. and	Method of Admin.	Period of Dosing/ sampling time	Doses (mg/kg)		
Genotoxicity							
Ames	Salmonella typl	himurium	-	-	8, 40, 200, 1000 and 5000 μg/plate		
Salmonella/microsome	TA 98, 100, 153	35 and 1537					
assay for bacterial mutagenicity	Brief conclusion: No evidence of mutagenic potential of b-hGH was observed in the Ames test with or without metabolic activation.						
Assessment of the activity of	Escherichia col	i, WP-2, WP-2	-	-	8, 40, 200 1000 and 5000 μg/plate		
biosynthetic hGH (b-hGH) in the	urvA and WP-2	uvrA pKM 101					
Escherichia coli reverse mutation Brief conclusion: No evidence of mutagenic potential of b-hGH was observed in the				the <i>E. coli</i> Reverse Mutation Assay.			
assay for							
bacterial mutagenicity							
In vitro mammalian gene	Human lymphol	blast TK-6	-	-	0.05, 0.1, 0.2 and 0.4 mg/ml		
mutation test	Brief conclusion: No evidence of mutagenic potential of b-hGH was observed in the mammalian gene mutation test.						
Assessment of the activity	Mice, NMRI	5M+5F	S.C.	Once	33 IU/kg (100 mg/kg)		
of biosynthetic hGH (b-hGH) the				/sampling 24, 48 or 72			
micronucleus test				hours post-dose			
Brief conclusion: No evidence of genotoxic potential was observed in the mouse micronucleus test.					micronucleus test.		

Table 18 Reproductive and Developmental Toxicity Studies

Study Type	Species / Strain	Method of Admin.	Period of Dosing	Doses (mg/kg)	NOAEL (mg/kg)		
Reproductive and Developmental Toxicity							
Two-generation reproduction toxicity study in the rat	Rats, Wistar (Wist/Mol)	S.C.	Only F0 females: Two weeks prior to mating and through to Day 7 of gestation. F0 males were untreated	0, 0.3, 1 and 3.3 IU/kg (0, 0.1, 0.33 and 1.1 mg/kg)	F0 Males: N.A. F0 Females: 0.3 IU/kg (0.1 mg/kg) F1 Litters: 3.3 IU/kg (1.1 mg/kg)		
Brief conclusion: The test article was not found to cause adverse effects of included increased body weight gains in the treated F0 females throughout p and 3.3 IU/kg. In mid- and high-dose F0 females, mating took place at a redu dose levels. The total number of implantations increased at 1 and 3.3 IU/kg a litter size increased at 1 IU/kg whereas increased number of early resorption increased in the 3.3 IU/kg group. The number of mating days and the pregnat treated groups. Postnatal physical and functional development (F1) was not					ation and increased food consumption at 1.0 efore, pregnancy rate was lower at these of corpora lutea. Number of fetuses/litter and 3.3 IU/kg group. F1 pup body weights were comparable between the control group and		
Embryofetal study in the rat	Rats, Wistar (Wist/Mol)	S.C.	Day 6-17 of gestation F0 animals only	0, 0.3, 1 and 3.3 IU/kg (0, 0.1, 0.33 and 1.1 mg/kg)	F0 Females: 3.3 IU/kg (1.1 mg/kg) F1 Litters: 3.3 IU/kg (1.1 mg/kg)		
	Brief conclusion: The test article was not found to cause adverse effects on pregnancy, embryofetal development or postnatal development in the rat. Body weight gain was increased in the 1 and 3.3 IU/kg groups. There were no obvious adverse effects in treated groups on litter parameters (litter size, pre- and post-implantation loss, sex ratio, litter and mean fetal weight) or on embryonic and fetal development (incidences of malformation and visceral and skeletal anomalies). Placenta weight (F0-generation) of top-dose animals was higher than control level. There was an increased incidence of wavy ribs noted at all dose levels, however, this is a reversible finding and is not considered adverse. A fraction of the pregnant rats were allowed to give birth and post-natal clinical signs, physical and functional development were evaluated in the F1 generation with no evidence of treatment-related effects. Fertility of F1 animals was not affected by the maternal treatment and no treatment-related changes found at necropsy of the F1 animals used for mating						
Pre- and post-natal study in the rat	Rats, Wistar (Wist/Mol)	S.C.	Day 17 of gestation Through weaning F0 animals only	0, 0.3, 1 and 3.3 IU/kg (0, 0.1, 0.33 and 1.1 mg/kg)	F0 Females: 3.3 IU/kg (1.1 mg/kg) F1 Males: 3.3 IU/kg (1.1 mg/kg) F1 Females: 3.3 IU/kg (1.1 mg/kg)		
	Brief conclusion: The test article was not found to cause adverse effects on pregnancy, pre- and post-natal performance or offspring development in the rat. Body weight gain was increased in the 1 and 3.3 IU/kg groups. No adverse effects of treatment were observed in litter parameters (gestation period, litter size, litter growth) or on progeny development. Increased bodyweight gains were seen during lactation in the F1 offspring from treated dams in the 1 and 3.3 IU/kg groups. Post-natal physical and functional development was not influenced by the treatment and no abnormal clinical signs were observed from weaning and until day 20 of pregnancy. The number of pregnancy days and the pregnancy rate (F1) were comparable between the control group and groups maternally exposed. There were no treatment-related changes found at necropsy of the F1-generation males and females used for mating.						

Table 19Local Tolerance Studies

Study Type	Species / Strain	Method of Admin.	Period of Dosing	Doses (mg/kg)	Gender and No. per Group		
Local Tolerance							
Single dose local tolerance in rabbits	Rabbits NZW	i.m.	Once	1 ml/animal	Group 1: 10 males given 0.9% NaCl Group 2: 10 males given 10 mg Norditropin [®] Group 3: 6 males given 10 mg Norditropin [®] and 0.9% NaCl contralaterally.		
	seen after in	Brief conclusion: Injection with Norditropin [®] 10 mg (1 ml) caused slight to moderate hemorrhage. Similarly, slight hemorrhage was seen after injection with 0.9% NaCI. Microscopically there was no difference between tissue injected with Norditropin [®] 10 mg and 0.9% NaCI. No significant difference between group 1 and 2 in relation to Creatine Kinase depletion was observed.					

PATIENT MEDICATION INFORMATION

READ THIS FOR SAFE AND EFFECTIVE USE OF YOUR MEDICINE

^P^rNorditropin[®] FlexPro[™] ^P^rNorditropin NordiFlex[®]

Somatropin injection

Read this carefully before you start taking Norditropin[®] and each time you get a refill. This leaflet is a summary and will not tell you everything about this drug. Talk to your healthcare professional about your medical condition and treatment and ask if there is any new information about Norditropin[®].

Serious Warnings and Precautions

- Norditropin[®] therapy should be carried out under the regular guidance of a doctor who is experienced in the diagnosis and management of patients with growth disorders.
- There have been reports of deaths in children with Prader-Willi syndrome who were treated with growth hormone and had one or more of the following risk factors: severely obese, breathing problems or colds and lung infections.

What is Norditropin[®] used for?

Children:

- Norditropin[®] is used for the long-term treatment of children with growth failure due to an inability to produce adequate amounts of growth hormone.
- Norditropin[®] is used for the treatment of children with short stature born small for gestational age (SGA) with no catch-up growth by age 2.
- Norditropin[®] is used for the treatment of children who are short (in stature) and who have Turner syndrome.
- Norditropin[®] is used for the treatment of children who are short (in stature) and who have Noonan syndrome.

How does Norditropin[®] work?

Norditropin[®] provides growth hormone for children unable to produce adequate amounts of growth hormone naturally.

Norditropin[®] may produce bone growth in children where the ends of the long bones have not yet hardened. Norditropin[®] has many effects on growth and metabolism.

What are the ingredients in Norditropin®?

Medicinal ingredients: Somatropin (recombinant human growth hormone) Non-medicinal ingredients: histidine, mannitol, phenol, poloxamer 188 and water for injections

Norditropin[®] comes in the following dosage forms:

Norditropin NordiFlex[®] / Norditropin[®] FlexPro[™] is available as a pre-filled disposable pen in 3 colour coded strengths:

- 5 mg / 1.5 mL pen with an orange pen cap and push button
- 10 mg / 1.5 mL pen with a blue pen cap and push button

- 15 mg / 1.5 mL pen with a green pen cap and push button

Do not use Norditropin[®] if:

- The child has acute critical illness caused by open heart or stomach surgery, major injuries, or acute breathing (respiratory) problems. In these situations, treatment with growth hormone may increase the risk of death.
- The child's growth areas of the bones have closed (closed epiphyses) and cannot grow any longer.
- The child has active cancer or other tumours. Cancer treatment must be finished before starting treatment with Norditropin[®]. Stop Norditropin[®] treatment if evidence of cancer develops.
- The child has Prader-Willi syndrome. There have been reports of deaths in children with Prader-Willi syndrome who were treated with growth hormone and had one or more of the following risk factors: severely obese, breathing problems or colds and lung infections.
- The child is allergic to any of the ingredients in Norditropin[®] (see What are the ingredients in Norditropin[®]?) or to any component of the container.

To help avoid side effects and ensure proper use, talk to your child's healthcare professional before your child takes Norditropin[®]. Talk about any health conditions or problems your child may have, including if your child:

- Has Prader-Willi syndrome and breathing problems, sleep apnea (not breathing while sleeping), snoring or a respiratory infection. Norditropin[®] is not approved for use in children with Prader-Willi syndrome.
- Has diabetes or a family history of diabetes. If the child is on insulin, the dose may need to be adjusted because Norditropin[®] may affect the body's response to insulin.
- Is experiencing headache, nausea, visual changes and/or vomiting. These are symptoms of a condition called intracranial hypertension.
- Has ever had hypothyroidism (low levels of thyroid hormone), since Norditropin[®] may reduce the levels of thyroid hormone in the body.
- Has ever had scoliosis (a condition which affects the spine). Since growth hormone increases growth rate, patients who have ever had scoliosis who are treated with Norditropin[®] should be monitored for progression of scoliosis.
- Has ever had cancer or cardiovascular disorders (stroke, aortic aneurysm (abnormal dilatation of the aortic wall)/ dissection (rupture of the main blood vessels), and high blood pressure).

If your teenaged child becomes pregnant or is sexually active, talk to your child's healthcare professional as it is not known if Norditropin[®] could cause harm to an unborn baby, or whether it can pass into breast milk when breastfeeding.

Other warnings you should know about:

Rarely, injection of growth hormone products under the skin (subcutaneous injection) can result in loss of fat and tissue weakness (lipoatrophy), or enlargement or thickening of fat tissue (lipohypertrophy) in the area of the skin you inject. Patients should be advised to consult their healthcare professional if they notice any of these conditions.

Increased risk of growth of cancer or a tumour that is already present and increased risk of the

return of cancer or a tumour in people who were treated with radiation to the brain or head as children and who developed low growth hormone problems. Your child's healthcare professional will need to monitor your child for a return of cancer or a tumour. Contact your child's healthcare professional if your child starts to have headaches, or has changes in behaviour, changes in vision, or changes in moles, birthmarks, or the colour of their skin.

In children with Turner syndrome, a few cases of increased growth of hands and feet compared to height have been observed.

Norditropin[®] may cause a decrease in thyroid hormone levels. Decreased thyroid hormone levels may affect how well Norditropin[®] works. Your child's healthcare professional will do blood tests to check your child's thyroid hormone levels.

Norditropin[®] may cause a decrease in a hormone called cortisol. Tell your child's healthcare professional if your child has darkening of the skin, severe fatigue, dizziness, weakness, or weight loss. The healthcare professional will do blood tests to check your child's cortisol levels.

Norditropin[®] may cause an increase in phosphorus, alkaline phosphatase and parathyroid hormone levels in your blood. Your child's healthcare professional will do blood tests to check this.

Tell your child's healthcare professional about all the medicines your child takes, including any drugs, vitamins, minerals, natural supplements or alternative medicines.

The following may interact with Norditropin[®]:

- Corticosteroids (steroids): Steroids may decrease the effects of Norditropin[®]. Doses of the steroid may need to be adjusted.
- Insulin: Norditropin[®] may affect the body's response to insulin. Doses of insulin may need to be adjusted.

How to take Norditropin[®]:

Norditropin[®] therapy should be carried out under the regular guidance of a doctor who is experienced in the diagnosis and management of patients with growth disorders.

Usual dose:

Your child's doctor will calculate the dose of Norditropin[®] most appropriate for your child, based on your child's body weight.

Overdose:

If your child has been given too much Norditropin[®], contact your healthcare professional, hospital emergency department or regional Poison Control Centre immediately, even if there are no symptoms.

Short-term overdosage can lead to low blood glucose levels initially, followed by high blood glucose levels. Overdose is also likely to cause fluid retention.

Long-term overdosing can cause abnormal growth and coarsening of facial features.

Missed dose:

Missing doses can interfere with the effectiveness of the medication. Talk to your child's doctor

if this happens. If your child misses a dose, it is not recommended to double the next dose. Administer the regular dose at the next scheduled dosage time.

It is important to keep changing the injection site to minimize the risk of lipoatrophy.

Please see the section "INFORMATION ON HOW TO INJECT NORDITROPIN NORDIFLEX[®]" / "INFORMATION ON HOW TO INJECT NORDITROPIN[®] FLEXPRO™"at the end of this leaflet.

What are possible side effects from using Norditropin[®]?

These are not all the possible side effects your child may feel when taking Norditropin[®]. If your child experiences any side effects not listed here, contact their healthcare professional.

- Serious allergic reactions. Get medical help immediately if your child has the following symptoms: swelling of the face, lips, mouth, or tongue; trouble breathing; wheezing; severe itching; skin rashes, redness, or swelling; dizziness or fainting; fast heartbeat or pounding the chest; sweating.
- Redness and itching may appear at the injection site. If this appears to be particularly troublesome or if the injection area becomes painful, you should discuss this with your child's doctor.
- Growth hormone like Norditropin[®] may bring about insulin resistance. Insulin resistance means your body cannot make good use of the insulin it produces. This causes higher levels of glucose in your blood. It is important to check your child's blood glucose levels if your child has diabetes or a family history of diabetes.
- Nausea, vomiting, headache or visual changes. If your child experiences any of these side effects notify your child's doctor.
- Breathing problems in patients with Prader-Willi syndrome. If your child has Prader-Willi syndrome and develops signs of breathing problems, sleep apnea (not breathing while sleeping) or new or increased snoring, contact your child's doctor.
- If the child shows an unexplained limp, or complains of hip/knee pain (slipped capital femoral epiphysis), contact your child's doctor.
- Middle ear infection, hearing problems or ear problems in children with Turner syndrome. If your child experiences any of these side effects notify your child's doctor.
- When treatment with Norditropin[®] is initiated, fluid retention with swelling of the hands and feet may occur. Mild joint pain, muscle pain and tingling or numbness of the hands and feet may also occur, but will usually improve without treatment.
- Breast enlargement (gynecomastia)
- In rare cases growth hormone treatment may cause an inflammation of the pancreas, which causes severe pain in the abdomen and back. Contact your doctor if your child develops severe stomach-ache after taking Norditropin[®].

Serious side effects and what to do	about the	m		
Symptom / effect		o your hcare sional	Stop taking drug and get immediate	
	Only if severe	In all cases	medical help	
VERY COMMON				
Respiratory tract infections: Cough; sneezing; nasal congestion; runny nose; fever; scratchy or sore throat.	~			
Ear infections: Ear pain; fever; drainage from the ear that is thick and yellow or bloody; loss of appetite, vomiting, and grumpy behavior; trouble sleeping.	~			
Skin infections: Redness of the skin and a rash; itching, pain, and tenderness.	✓			
Infection in the small intestine: Gas, bloating, diarrhea, abdominal pain or cramping; constipation.	1			
COMMON				
Worsening of curvature of the spine (scoliosis): Back pain; one shoulder blade is higher than the other; one shoulder blade sticks out more than the other; uneven hips.	✓			
Pain in the joints	✓			
Asthma: Shortness of breath; chest tightness or pain; coughing or wheezing.		~	~	
Swelling of adenoid glands: Blocked, stuffy nose; ear problems; problems sleeping; sore throat; difficulty swallowing; swollen glands in the neck.	~			
Constipation: Passing fewer than three stools a week; having hard stools; straining to have a bowel movement; feeling as though you can't completely empty the stool from your rectum.	✓			
Sleep Apnea: Silent pauses in breathing; choking or gasping sounds while sleeping; daytime sleepiness or fatigue.		~	1	
UNCOMMON				
Heart problems: Difficulty breathing; shortness of breath, chest pain, or tightness; feeling of heavy, pounding, or noticeable heartbeats; fainting.		~	~	
Jaundice: Yellowing of the skin or eyes.		✓		
Convulsions: Losing consciousness; having uncontrollable muscle spasms; drooling or frothing at the mouth, having a strange taste in your mouth; clenching your teeth; biting your tongue; having sudden, rapid eye movements.		✓	~	
Febrile convulsions: Breathing difficulty; contraction of the muscles of the face, limbs, and trunk; fever.		~	~	
Depression; aggression	✓			

If your child has a troublesome symptom or side effect that is not listed here or becomes bad enough to interfere with their daily activities, talk to your child's healthcare professional.

Reporting Side Effects

You can report any suspected side effects associated with the use of health products to Health Canada by:

- Visiting the Web page on Adverse Reaction Reporting (https://www.canada.ca/en/health-canada/services/drugs-health-products/medeffect-canada.html) for information on how to report online, by mail or by fax; or
- Calling toll-free at 1-866-234-2345.

NOTE: Contact your health professional if you need information about how to manage your side effects. The Canada Vigilance Program does not provide medical advice.

Storage:

Before you use Norditropin NordiFlex[®] / Norditropin[®] FlexPro[™] pens for the first time:

- Store your new, unused Norditropin[®] pen in a refrigerator between 2°C to 8°C.
- Do not freeze or expose Norditropin[®] to heat. Do not store close to any cooling element in the refrigerator. Do not use if frozen.
- Do not use Norditropin[®] after the expiration date printed on the carton and the pen.

After you use Norditropin NordiFlex[®] / Norditropin[®] FlexPro[™] pens and there is still medicine left:

- Store remaining Norditropin[®] in the refrigerator between 2°C to 8°C and use within 4 weeks, or
- Store remaining Norditropin[®] at room temperature up to 25°C and use within 3 weeks.
- Do not use Norditropin[®] which has been frozen or exposed to excessive temperatures.

Keep out of reach and sight of children.

If you want more information about Norditropin[®]:

- Talk to your healthcare professional
- Find the full product monograph that is prepared for healthcare professionals and includes this Patient Medication Information by visiting the Health Canada website:(https://www.canada.ca/en/health-canada/services/drugs-health-products/drug-products/drug-product-database.html); the manufacturer's website http://www.novonordisk.ca or by calling Novo Nordisk Canada Inc., at: 1-800-465-4334.

This leaflet was prepared by Novo Nordisk Canada Inc.

Norditropin NordiFlex[®] and Norditropin[®] are registered trademarks of Novo Nordisk Health Care AG and are used under license by Novo Nordisk Canada Inc.

Norditropin[®] is a registered trademark of Novo Nordisk Health Care AG and is used under license by Novo Nordisk Canada Inc. FlexPro[™] is a trademark of Novo Nordisk Health Care AG and is used under license by Novo Nordisk Canada Inc.

NovoFine[®] is a registered trademark of Novo Nordisk A/S and is used under license by Novo Nordisk Canada Inc.

© 2024 Novo Nordisk Canada Inc.

Last revised: 2024

INFORMATION ON HOW TO INJECT NORDITROPIN NORDIFLEX®

Introduction

Please read the following instructions carefully before using Norditropin NordiFlex[®].

Norditropin NordiFlex[®] is a multi-dose pre-filled pen with human growth hormone solution for injection. The dose is in milligrams (mg).

For Norditropin NordiFlex[®] 5 mg / 1.5 mL, you can use the dose selector to dial any dose from 0.025 to 1.50 mg, in increments of 0.025 mg. Your doctor will decide the correct dose for you.

For Norditropin NordiFlex[®] 10 mg / 1.5 mL, you can use the dose selector to dial any dose from 0.05 to 3.00 mg, in increments of 0.050 mg. Your doctor will decide the correct dose for you.

For Norditropin NordiFlex[®] 15 mg / 1.5 mL, you can use the dose selector to dial any dose from 0.075 to 4.50 mg, in increments of 0.075 mg. Your doctor will decide the correct dose for you.

Norditropin NordiFlex[®] is designed to be used with NovoFine[®] or NovoFine[®] Plus disposable needles up to a length of 8 mm.

Never share your Norditropin NordiFlex[®] pen or needles with anyone else, even if the needle is changed. Do not reuse or share needles with another person including family members. You may give another person an infection or get an infection from them.

Prior to any contact with Norditropin NordiFlex[®] wash hands thoroughly with soap and water.

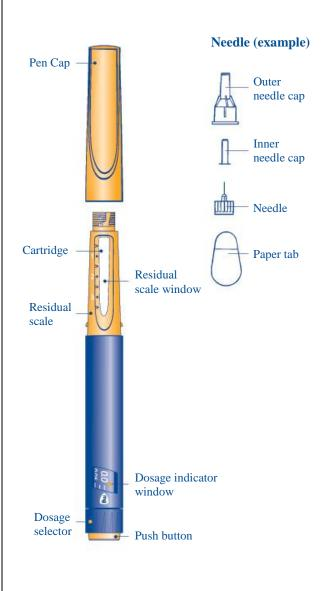
Always use a new needle for each injection.

Always check the flow before the first injection with each new pen – see step 3. Check the flow.

Always keep your pen and needles out of the sight and reach of children.

Caregivers must be very careful when handling used needles – to reduce the risk of needle sticks and cross-infection.

Norditropin NordiFlex[®] should not be shaken vigorously at any time.



A
В
- GCA
V-A
С
/00 T m T
······································

Hold the pen with the needle pointing up and tap the top of the pen a few times to let any air bubbles rise to the top **[D]**.



E

Holding the pen with the needle up, press the push button at the bottom of the pen all the way in **[E]**. A drop of solution will appear at the needle tip.

If no drop appears, repeat steps **[C]** to **[E]** up to 6 times until a drop appears. If there is still no drop, change the needle and repeat steps **[C]** to **[E]** once more.

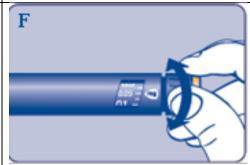
Do not use the pen if a drop does not appear. Use a new pen.

Always check the flow before the first injection with each new pen. Check the flow again if your pen has been dropped or knocked against a hard surface, or if you suspect something is wrong with it.

4. Select the dose

Check that the dosage selector is set at 0.0. Select the number of mg your doctor has prescribed for you **[F]**.

The dose can be increased or decreased by turning the dosage selector in either direction. When turning the dosage selector backwards, be careful not to press the push button as solution will come out. You cannot set a dose larger than the number of mg left in the pen.



Use the injection method shown to you by your doctor or nurse. Your doctor or nurse will teach you how to locate appropriate injection sites. It is very important that you rotate the site of an injection each time you give the medication.

Prepare the injection site by wiping with an alcohol swab.

Insert the needle into your skin. Deliver the dose by pressing the push button all the way in. Be careful only to press the push button when injecting **[G]**.

Keep the push button fully depressed and let the needle remain under the skin for at least 6 seconds. This will ensure that the full dose has been delivered.

6. Remove the needle

Carefully put the outer needle cap back on the needle without touching the needle. Unscrew the needle and throw it away carefully as instructed by your doctor or nurse **[H]**.

Never put the inner needle cap back on once you have removed it from the needle. You may accidentally stick yourself with the needle.

Put the pen cap back on after every use.

Always remove and dispose of the needle after each injection and store the pen without the needle attached. This reduces the risk of contamination, infection, leakage of solution, blocked needles, and inaccurate dosing.

When the pen is empty, throw it away without the needle, as advised by your doctor or nurse.

Caregivers must be very careful when handling used needles - to reduce the risk of needle sticks and crossinfection.

7. Maintenance

Your Norditropin NordiFlex® pen must be handled with care.

Avoid situations where Norditropin NordiFlex® might be damaged.

Do not drop your pen or knock it against hard surfaces. If you drop it or suspect that something is wrong with it, always screw on a needle and check the flow before you inject.

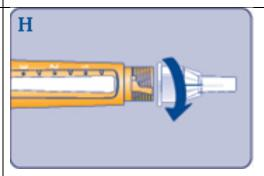
Do not try to refill your pen – it is pre-filled.

Do not try to repair your pen or pull it apart.

Protect your pen from dust, dirt, frost and direct sunlight.

Do not try to wash, soak or lubricate your pen. If necessary, clean it with a mild detergent or a moistened cloth.

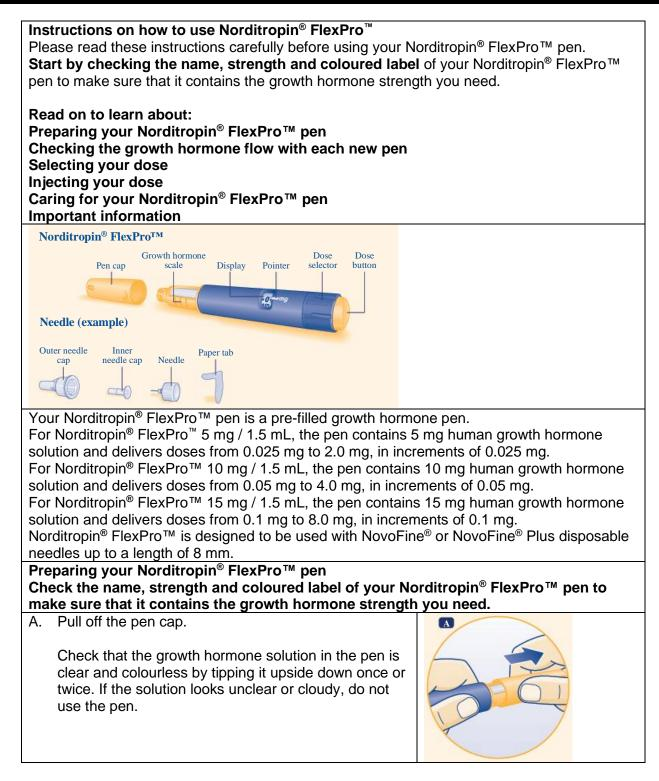




Do not freeze your pen or store it close to any cooling element (e.g. in a refrigerator, store far away from the cooling element).

See the "Storage" section of this leaflet about how to store your pen.

INFORMATION ON HOW TO INJECT NORDITROPIN[®] FLEXPRO™



B.	Take a new disposable needle. Tear the paper tab off and screw the needle straight onto the pen. Make sure the needle is on tight.	B
	Always use a new needle for each injection. This reduces the risk of contamination, infection, leakage of growth hormone, blocked needles and inaccurate dosing.	
\wedge	Never bend or damage the needle.	
C.	Pull off the outer needle cap and save it.	C
	After injection, you will need it to correctly remove the needle from the pen.	
D.	Pull off the inner needle cap and throw it away.	D
	If you try to put it back on, you may accidentally stick yourself with the needle.	Contraction of the second seco
	A drop of growth hormone may appear at the needle tip. This is normal.	
	ecking the growth hormone flow with each new pen	he growth hermone flew hefers
	ke sure that you receive your full dose by checking t I select and inject your first dose with each new pen	
Ē.	For Norditropin [®] FlexPro [™] 5 mg / 1.5 mL, turn the dose selector to select the minimum dose, 0.025 mg.	
	For Norditropin [®] FlexPro [™] 10 mg / 1.5 mL, turn the dose selector to select the minimum dose, 0.05 mg.	
	For Norditropin [®] FlexPro [™] 15 mg / 1.5 mL, turn the dose selector to select the minimum dose, 0.1 mg.	0.025 mg selected

F.	Hold the pen with the needle pointing up.	E			
	Tap the top of the pen a few times to let any air bubbles rise to the top.	()) S			
G.	Press the dose button until the figure 0 in the display lines up with the pointer and a drop of growth hormone appears at the needle tip. If no drop appears, repeat steps E to G up to 6 times. If no drop appears after these new attempts, change the needle and repeat steps E to G once more. Do not use the pen if a drop of growth hormone still does not appear.				
$\mathbf{\Lambda}$	Always make sure that a drop appears at the needle tip	b before you inject your first dose			
Sal	with each new pen. ecting your dose				
Fle For Fle For	 For Norditropin[®] FlexPro[™] 5 mg / 1.5 mL, use the dose selector on your Norditropin[®] FlexPro[™] pen to select up to 2.0 mg per dose. For Norditropin[®] FlexPro[™] 10 mg / 1.5 mL, use the dose selector on your Norditropin[®] FlexPro[™] pen to select up to 4.0 mg per dose. For Norditropin[®] FlexPro[™] 15 mg / 1.5 mL, use the dose selector on your Norditropin[®] FlexPro[™] pen to select up to 8.0 mg per dose. 				
H.	Select or adjust the dose you need by turning the dose selector forwards or backwards until the right number of mg lines up with the pointer. For Norditropin [®] FlexPro [™] 5 mg / 1.5 mL, when the pen contains less than 2.0 mg, the dose selector	E 0.35 mg selected			
	stops at the number of mg left. For Norditropin [®] FlexPro [™] 10 mg / 1.5 mL, when the pen contains less than 4.0 mg, the dose selector stops at the number of mg left.	1.475 mg selected			
	For Norditropin [®] FlexPro [™] 15 mg / 1.5 mL, when the pen contains less than 8.0 mg, the dose selector stops at the number of mg left.				
1	For Norditropin [®] FlexPro [™] 15 mg / 1.5 mL, when the pen contains less than 8.0 mg, the dose selector stops at the number of mg left. The dose selector clicks differently when turned forward	ls, backwards or past the			
(i) (i)	For Norditropin [®] FlexPro [™] 15 mg / 1.5 mL, when the pen contains less than 8.0 mg, the dose selector stops at the number of mg left.	ls, backwards or past the			

For Norditropin [®] FlexPro [™] 5 mg / 1.5 mL, you can use the dose selector to see exactly how much growth hormone is left – if the pen contains less than 2.0 mg: Turn the dose selector until it stops. The figure that lines up with the pointer shows how many mg are left.					
For Norditropin [®] FlexPro [™] 10 mg / 1.5 mL, you can use the dose selector to see exactly how much growth hormone is left – if the pen contains less than 4.0 mg: Turn the dose selector until it stops. The figure that lines up with the pointer shows how many mg are left.					
For Norditropin [®] FlexPro [™] 15 mg / 1.5 mL, you can use the dose selector to see exactly how much growth hormone is left – if the pen contains less than 8.0 mg: Turn the dose selector until it stops. The figure that lines up with the pointer shows how many mg are left.	Turn the dose selector until it stops. The figure that lines up with the pointer shows how				
If you need more growth hormone than you have left in your pen, you can use a new					
 pen or split your dose between your current pen and a new pen. Mever use the pen clicks to count the number of mg you select. Only the display and pointer will indicate the exact number of mg. 					
Never use the growth hormone scale to measure how much growth hormone to inject. Only the display and pointer will indicate the exact number of mg.					
Injecting your dose					
Make sure that you receive your full dose by using the right injection technique.I. Insert the needle into your skin as your doctor or nurse					
has shown you. Press the dose button to inject until					
the figure 0 in the display lines up with the pointer.					
As you do this, you may hear or feel a click.					
Leave the needle under the skin for at least 6 seconds					
to make sure that you get your full dose.					
You can let go of the dose button while you wait J. Remove the needle from the skin.					
J. Remove the needle from the skin.					
After that, you may see a drop of growth hormone at					
the needle tip. This is normal and has no effect on the					
dose you just received.					
Never use the pen clicks to count the number of mg you inject. Only the display and					
pointer will indicate the exact number of mg.					
Never touch the display when you inject, as this can block the injection.					

K. Put the outer needle cap back on carefully without touching the needle. Unscrew the needle and throw it	K
away carefully as instructed by your doctor or nurse.	
Put the pen cap back on after every use.	
When the pen is empty, throw it away without a needle	
on as advised by your doctor or nurse and local	
authorities.	
Never put the inner needle cap back on once you have may accidentally stick yourself with the needle.	removed it from the needle. You
Always store the pen without a needle attached. This re	
infection, leakage of growth hormone, blocked needles a Caring for your Norditropin [®] FlexPro [™] pen	and maccurate dosing.
Treat your Norditropin [®] FlexPro [™] pen with care:	
Do not drop your pen or knock it against hard surface	es. If you do drop it or suspect
that something is wrong with it, always screw on a ne	
the growth hormone flow before you inject.	
• Do not try to refill your pen – it is pre-filled.	
• Do not try to repair your pen or pull it apart.	
Do not expose your pen to dust, dirt, liquid or direct li	ight.
 Do not try to wash, soak or lubricate your pen. If nece detergent on a moistened cloth. 	essary, clean it with a mild
 Do not freeze your pen or store it close to any cooling store far away from the cooling elements. 	g element, e.g., in a refrigerator,
See the "Storage" section of this leaflet for informati	ion about how to store your pen.
M Important information	,,,,,
Always keep your pen and needles out of reach of ot	hers, especially children.
• Never share your pen or your needles with other peoinfection.	ople. It might lead to cross-
• Caregivers must be very careful when handling us of needle injury and cross-infection.	ed needles – to reduce the risk
▲ Important information	
Pay special attention to these notes as they are important fo	r safe use of the pen.
④ Additional information	
Norditropin [®] FlexPro [™]	
5 mg / 1.5 mL	
Somatropin	

Norditropin [®] FlexPro [™] 10 mg / 1.5 mL Somatropin	
Norditropin [®] FlexPro [™] 15 mg / 1.5 mL Somatropin	